

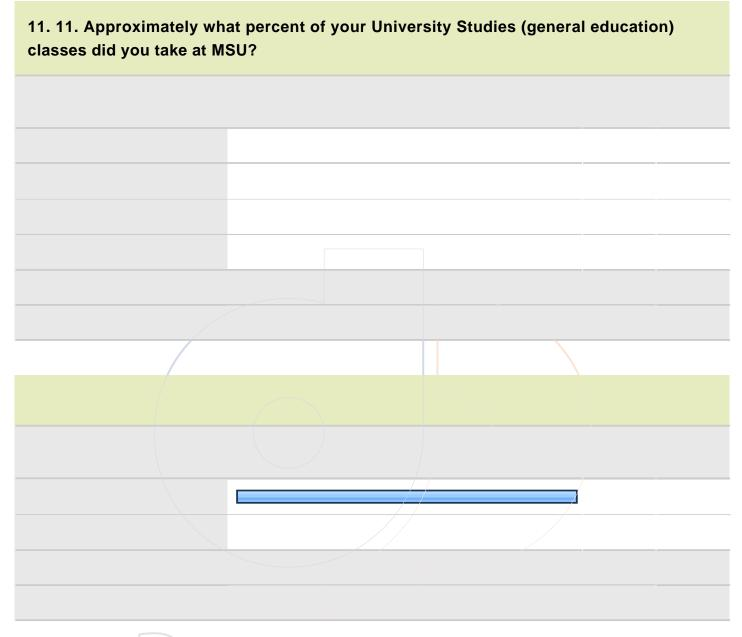
5. 5. What is your residency classification at MSU?	
answered question	13
skipped question	0

Response Percent	Response Count
76.9%	10
23.1%	3
0.0%	0
0.0%	0
answered question	13
skipped question	0
	Percent 76.9% 23.1% 0.0% 0.0% answered question

7. 7. Has either of your parents received a bachelor's degree?

	esponse Percent	Response Count
Yes	30.8%	4
No	69.2%	9
answered	question	13
skipped o	question	0





13. 13. In which Residential College are you a member?

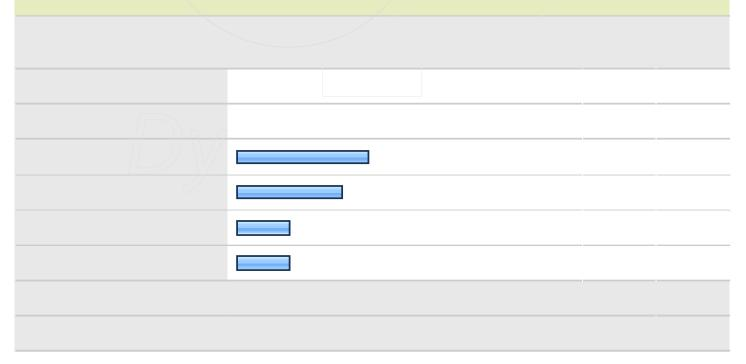
		Response Percent	Response Count
Do not know		7.7%	,
Clark College		15.4%	2
Elizabeth College		23.1%	:
Franklin-Springer Colleges		15.4%	2
Hart College		7.7%	
Hester College		7.7%	
Regents College		0.0%	(
Richmond College		15.4%	:
White College		7.7%	
		answered question	1:
		skipped question	

13. 13. In which Residential College are you a member?	
answered question	13
skipped question	0

14. 14. Have you ever received any type of Financial Aid while at MSU? (scholarships, grants, work-study, etc.)

		Response Percent	Response Count
Yes		92.3%	12
No		7.7%	1
	answe	red question	13
	skip	ped question	0

15. 15. How many years will it take you to complete your degree from the point of your initial enrollment in college (including any time at a previous institution)?



16. 16. In what range does your grade point average fall?

	Response Percent	Response Count
Less than 2.00	0.0%	0
2.00-2.50	0.0%	0
2.51-3.00	15.4%	2
3.01-3.50	23.1%	3
3.51-4.00	61.5%	8
	answered question	13
	skipped question	0

		Response Percent	Response Count
Accounting		0.0%	0
Advertising		0.0%	0
Agricultural Science & Technology (associate's)		0.0%	0
Agricultural Science (bachelor's)		0.0%	0
Animal Technology/Animal-Equine		0.0%	0
Animal Technology/Vet Tech, Pre-Vet		0.0%	0
Applied Physics		0.0%	0
Art		0.0%	0
Athletic Training		0.0%	0
Biology		0.0%	0
Business Administration (associate's)		0.0%	0
Business Administration (bachelor's)		0.0%	0
Career & Technical Education (associate's)		0.0%	0
Career & Technical Education (bachelor's)		0.0%	0
Chemistry		0.0%	0
Civil Engineering Technology (associate's)		0.0%	0
	answe	red question	13
	skip	ped question	0

Civil Engineering Technology (bachelor's)		0.0%	0
Communication Disorders		0.0%	0
		0.0%	
Community Health		0.0%	0
Computer Information Systems		0.0%	0
Computer Science		0.0%	0
Creative Writing (BFA)		0.0%	0
Criminal Justice		0.0%	0
Economics		0.0%	0
Electromechanical Engineering Technology		0.0%	0
Elementary School Education		0.0%	0
Engineering Graphics & Design		0.0%	0
Engineering Physics		0.0%	0
English		0.0%	0
English Education (TESOL)		0.0%	0
Exercise Science		0.0%	0
Finance		0.0%	0
French		0.0%	0
General Studies (associate's)		0.0%	0
Geosciences		0.0%	0
German		0.0%	0
	answere	ed question	13
	skippe	ed question	0

Graphic Communications Media	0.0%	0
Health & Physical Education	0.0%	0
Health Information Administration	0.0%	0
History	0.0%	0
Industrial Technology (associate's)	0.0%	0
Integrated Studies (BIS)	0.0%	0
Interdisciplinary Early Childhood Education	0.0%	0
Interior Design	0.0%	0
International Business	0.0%	0
International Studies	0.0%	0
Japanese	0.0%	0
Journalism	0.0%	0
Learning & Behavior Disorders	0.0%	0
Liberal Arts	0.0%	0
Logistics & Supply Chain Management	0.0%	0
Management	0.0%	0
Manufacturing Technology	0.0%	0
Marketing	0.0%	0
Mathematics	0.0%	0
	answered question	13
	skipped question	0




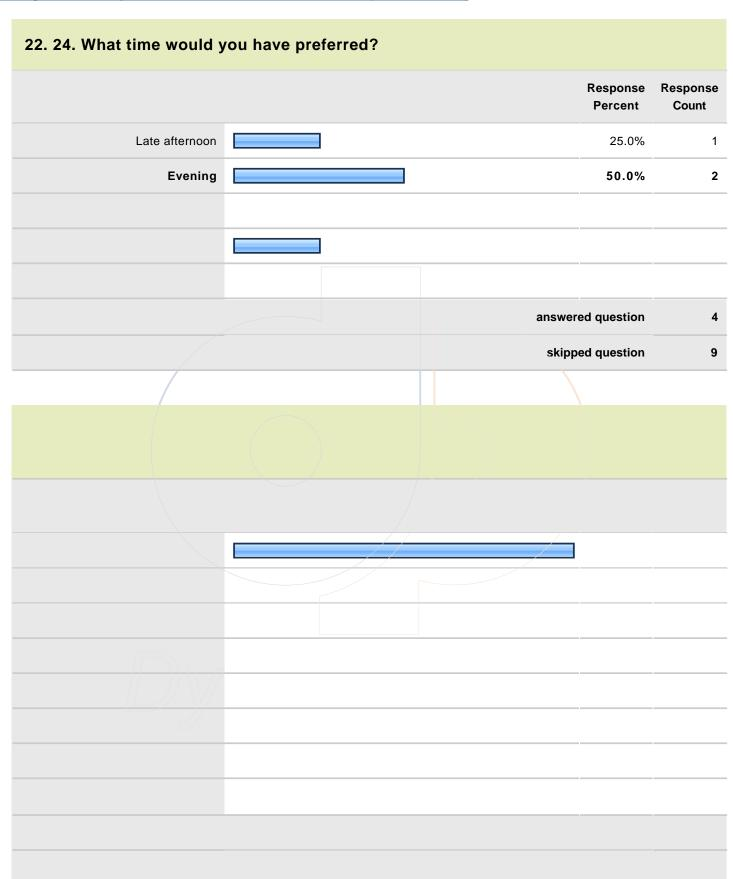
	skipped question	0
	answered question	13
Wildlife & Conservation Biology	0.0%	0
Theatre	0.0%	0
Television Production	0.0%	0

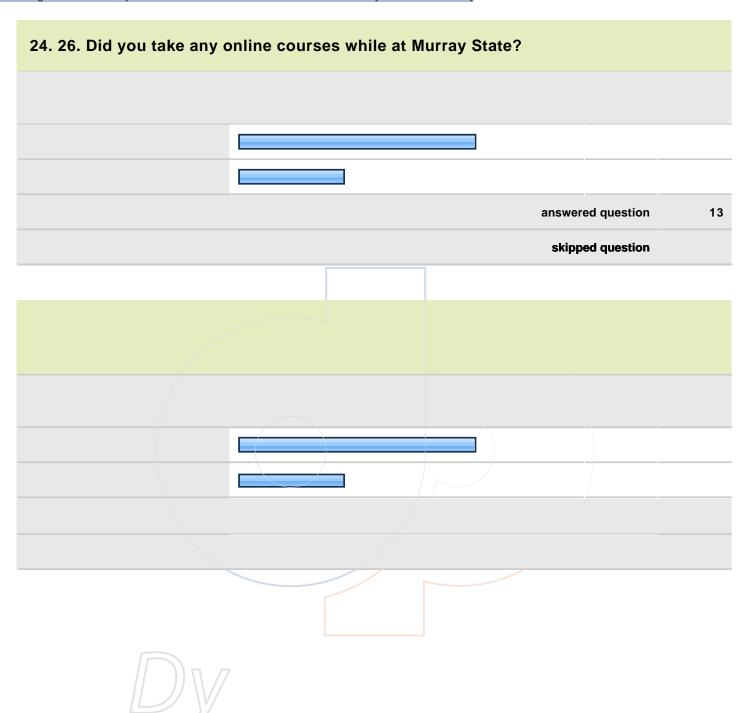
18. 20. What is the highest degree you eventually hope to receive?

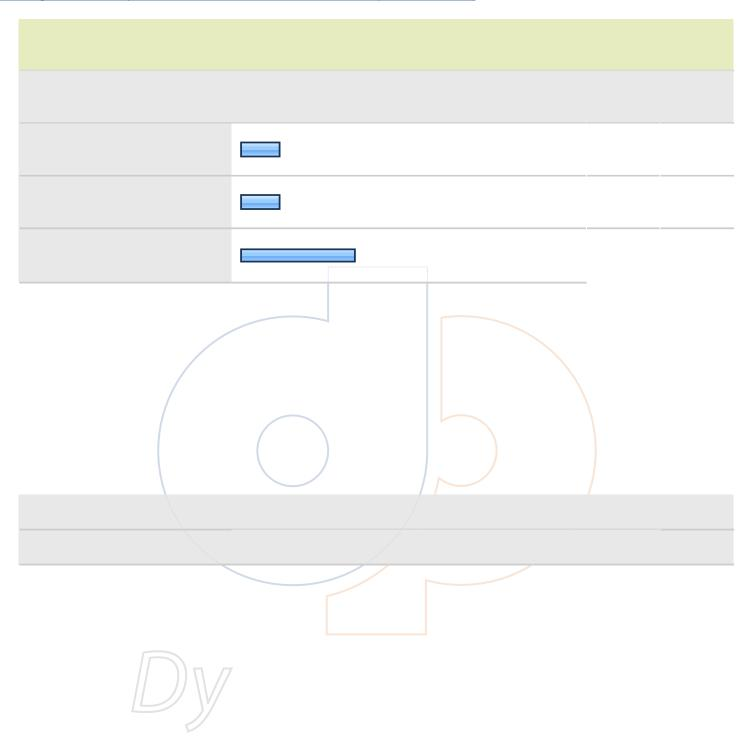
		Response Percent	
Associate		0.0%	, b (
Baccalaureate		30.8%	, D 2
Graduate		61.5%	σ ε
Professional		7.7%	, o
		answered question	n 1:
		skipped question	n (

	Response Percent	Respons Count
Did not change major/area	84.6%	1
id not initially declare major/area	0.0%	
Changed major/area	15.4%	
	answered question	1
	skipped question	
Dy		











26. 28. Why did it take you an extra semester or more?	
answered question	9
skipped question	4

27. 29. Did you have trouble getting any course(s) you needed while at Murray State? Response Percent Response Count Yes 30.8% 4 No 69.2% 9 answered question 13 skipped question 0

	Response Percent	Respons Count
The course was not offered the semester I needed it.	50.0%	
The course was not offered at hours convenient to my work schedule.	0.0%	
The course was not offered at hours suitable for my school schedule.	0.0%	
Il course sections were closed.	25.0%	
	answered question	
	skipped question	





31. 33. Which statement best describes your experience with academic advising in your major/area?

answered question



32. Questions 34-48 For each of these items, indicate the extent to which you were satisfied.

Very satisfied		
	answered question	12
	skipped question	1


\$kdepartm/GSOfI hemplovm/GSOafterVerv0003n

32. Questions 34-48 For each of these items, indicate the extent to which you were satisfied.

				l question l question	12
			answered	I question	12
33.3% (4)	50.0% (6)	16.7% (2)	0.0% (0)	3.17	12
41.7% (5)	58.3% (7)	0.0% (0)	0.0% (0)	3.42	12
33.3% (4)	58.3% (7)	8.3% (1)	0.0% (0)	3.25	12
	41.7% (5)	33.3% (4) 58.3% (7) 41.7% (5) 58.3% (7) 33.3% (4) 50.0% (6)	33.3% (4) 58.3% (7) 8.3% (1) 41.7% (5) 58.3% (7) 0.0% (0) 33.3% (4) 50.0% (6) 16.7% (2)	33.3% (4) 58.3% (7) 8.3% (1) 0.0% (0) 41.7% (5) 58.3% (7) 0.0% (0) 0.0% (0) 33.3% (4) 50.0% (6) 16.7% (2) 0.0% (0)	33.3% (4) 58.3% (7) 8.3% (1) 0.0% (0) 3.25 41.7% (5) 58.3% (7) 0.0% (0) 0.0% (0) 3.42 33.3% (4) 50.0% (6) 16.7% (2) 0.0% (0) 3.17

33. Questions 49-55 University Studies is designed to offer you a broad base of skills and knowledge and to prepare you for upper division study. Please indicate how effective University Studies at Murray State was in helping you achieve these goals.

	Very effective	Effective	Ineffective	Very ineffective	Rating Average	Rating Count
49. Writing skills	41.7% (5)	58.3% (7)	0.0% (0)	0.0% (0)	3.42	12
				answere	ed question	12
				skippe	ed question	1



% (1) 7% 2) 7% 2) % (1) % (1) % (1) 7% 2) 0% 3) 7% 2)	16.7% (2) 75.0% (9) 50.0% (6) 8.3% (1) 25.0% (3) 75.0% (9) 66.7% (8) 41.7% (5)	0.0% (0) 0.0% (0) 0.0% (0) 8.3% (1) 0.0% (0) 0.0% (0) 0.0% (0)	0.0% (0) 8.3% (1) 0.0% (0) 0.0% (0) 0.0% (0) 0.0% (0)	75.0% (9) 0.0% (0) 33.3% (4) 75.0% (9) 66.7% (8) 8.3% (1) 8.3% (1) 8.3% (1) 41.7%	 3.33 3.00 3.25 3.00 3.25 3.18 3.27 	1 1 1 1 1 . 1
2) 7% 2) % (1) % (1) 7% 2) 0% 3) 7%	 (9) 50.0% (6) 8.3% (1) 25.0% (3) 75.0% (9) 66.7% (8) 41.7% 	0.0% (0) 8.3% (1) 0.0% (0) 0.0% (0)	0.0% (0) 0.0% (0) 0.0% (0) 0.0% (0)	 (0) 33.3% (4) 75.0% (9) 66.7% (8) 8.3% (1) 8.3% (1) 	3.25 3.00 3.25 3.18	1
2) % (1) % (1) .7% 2) .0% 3) .7%	 (6) 8.3% (1) 25.0% (3) 75.0% (9) 66.7% (8) 41.7% 	8.3% (1) 0.0% (0) 0.0% (0) 0 .0% (0)	0.0% (0) 0.0% (0) 0.0% (0) 0.0% (0)	(4) 75.0% (9) 66.7% (8) 8.3% (1) 8.3% (1)	3.00 3.25 3.18	1
% (1) 7% 2) 0% 3) 7%	25.0% (3) 75.0% (9) 66.7% (8) 41.7%	0.0% (0) 0.0% (0) 0 .0% (0)	0.0% (0) 0.0% (0) 0 .0% (0)	 (9) 66.7% (8) 8.3% (1) 8.3% (1) 	3.25 3.18	
7% 2) 0% 3) 7%	75.0% (9) 66.7% (8) 41.7%	0.0% (0) 0 .0% (0)	0.0% (0) 0 .0% (0)	(8) 8.3% (1) 8.3% (1)	3.18	
2) .0% 3) .7%	(9) 66.7% (8) 41.7%	0.0% (0)	0 .0% (0)	(1) 8.3% (1)		
3) .7%	(8) 41.7%			(1)	3.27	•
		0.0% (0)		41.7%		
	• •		0.0% (0)	(5)	3.29	

0.99-Department of Music /G-0.985220 335 Td (75. NCAA Sports)Ti 0.2159 Tc (

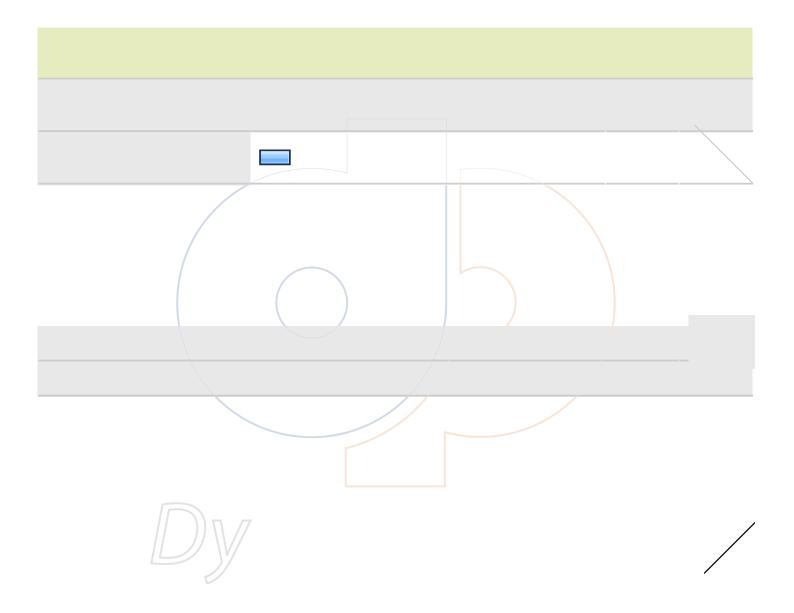
DynamicPDF for .NET v7.0.1.35 (Build 22435)

34. Questions 56-89For each of these services, activities or programs that you used, please indicate the extent to which you were satisfied that they met your needs. For those that you did not use, mark the "Did Not Use" option.

82. Student Disability Services (SDS)	16.7% (2)	8.3% (1)	0.0% (0)	0.0% (0)	75.0% (9)	3.67	12
83. Transcript requests	8.3% (1)	66.7% (8)	0.0% (0)	0.0% (0)	25.0% (3)	3.11	12
84. Student Support Services (SSS)	9.1% (1)	27.3% (3)	0.0% (0)	0.0% (0)	63.6% (7)	3.25	11
85. Transfer Center	8.3% (1)	41.7% (5)	0.0% (0)	0.0% (0)	50.0% (6)	3.17	12
86. University Counseling Services	25.0% (3)	41.7% (5)	0.0% (0)	0.0% (0)	33.3% (4)	3.38	12
87. Veteran Services	8.3% (1)	16.7% (2)	0.0% (0)	0.0% (0)	75.0% (9)	3.33	12
88. Wellness Center	41.7% (5)	58.3% (7)	0.0% (0)	0.0% (0)	0.0% (0)	3.42	12
89. Women's Center	8.3% (1)	8.3% (1)	0.0% (0)	0.0% (0)	83.3% (10)	3.50	12
					answered	question	12
					skipped	question	1

35. 90. To what extent did you participate in Residential College activities?


	Response Percent	Response Count
Did not participate	16.7%	2
Frequently	16.7%	2
Occasionally	8.3%	1
Seldom	58.3%	7
	answered question	12
	skipped question	1
Dy		




38. Questions 93-102 The University has formulated ten desired "Characteristics of the Murray State University Graduate." Please indicate how effective your MSU experience was in enhancing your abilities in each area.

	Very effective	Effective	Ineffective	Very ineffective	Rating Average	Rating Count
93. Engage in mature, independent and creative thought and express that thought effectively in oral and written communication;	50.0% (6)	50.0% (6)	0.0% (0)	0.0% (0)	3.50	12
94. Understand and apply the critical and scientific methodologies that academic disciplines employ to discover knowledge and ascertain its validity;	25.0% (3)	75.0% (9)	0.0% (0)	0.0% (0)	3.25	12
95. Apply sound standards of information gathering, analysis and evaluation to reach logical decisions;	33.3% (4)	66.7% (8)	0.0% (0)	0.0% (0)	3.33	12
96. Understand the roles and applications of science and technology in the solution of the problems of a changing world;	33.3% (4)	50.0% (6)	16.7% (2)	0.0% (0)	3.17	12
97. Demonstrate a critical understanding of the world's historical, literary, philosophical and artistic traditions;	33.3% (4)	66.7% (8)	0.0% (0)	0.0% (0)	3.33	12
98. Understand the dynamics of cultural diversity, of competing economic and political systems, and of complex moral and ethical issues;	50.0% (6)	50.0% (6)	0.0% (0)	0.0% (0)	3.50	12
99. Understand the nature of and engage in ethical behavior and responsible citizenship;	58.3% (7)	41.7% (5)	0.0% (0)	0.0% (0)	3.58	12
				answere	ed question	12
				skippe	ed question	1









41. 105. If you intend to work full-time, what do you expect your salary to be?

answered	question	12
----------	----------	----


42. 106. If you intend to continue your education, please indicate which statement best describes the institution you will attend.

	Response Percent	Response Count
	16.7%	2
	8.3%	1
	25.0%	3
	50.0%	6
answer	ed question	12
skipp	ed question	1
		Percent 16.7% 8.3% 25.0%

43. 107. "I would recommend Murray State University to a prospective student."

	Response Percent	Response Count
Strongly agree	58.3%	7
Agree	41.7%	5
Disagree	0.0%	0
Strongly disagree	0.0%	0
	answered question	12
	skipped question	1


44. Feedback:	
	Response Count
	2
answered question	2
skipped question	11



	answered	Response Percent	Response Count
Accounting			
$\square n / n$			
Dy			
	answer	ed question	0
		ed question	13

Career & Technical Education (associate's)			0.0%	0
Career & Technical Education (bachelor's)			0.0%	0
Criminal Justice			0.0%	0
Elementary School Education			0.0%	0
Health & Physical Education			0.0%	0
Interdisciplinary Early Childhood Education			0.0%	0
Learning & Behavior Disorders		/	0.0%	0
Middle School Education			0.0%	
		/		
$\int \int \int dr $				

Sociology		0.0%	0
History		0.0%	0
Liberal Arts		0.0%	0
French		0.0%	0
German		0.0%	0
Japanese		0.0%	0
Spanish		0.0%	0
Music		0.0%	0
Music Business		0.0%	0
Psychology		0.0%	0
Theatre		0.0%	
Biology		0.0%	0
Wildlife & Conservation Biology		0.0%	
		answered question	0
		skipped question	13



0	0.0%	Integrated Studies (BIS)
0	0.0%	General Studies (associate's)
0	answered question	
13	skipped question	