

		cy classification at MSU?	5. 5. What is your residen
Response Count	Response Percent		
61	72.6%		In-state
23	27.4%		Out-of-state
0	0.0%		International
84	ed question	answer	
1	ed question	skipp	
			Dy

5. 5. What is your residency classification at MSU?	
answered question	84
skipped question	1

6. 6. Age			
		Response Percent	Response Count
24 or younger		89.4%	76
25-34		8.2%	7
35-44		2.4%	2
45 or older		0.0%	0
	answere	d question	85
	skippe	d question	0

## 7. 7. Has either of your parents received a bachelor's degree?

Response Percent	Response Count
Yes 49.4%	42
No 50.6%	43
answered question	85
skipped question	0

	/	



## 11. 11. Approximately what percent of your University Studies (general education) classes did you take at MSU?

	Response Percent	Response Count
Under 25%	63.3%	19
25-49%	13.3%	4
50-74%	20.0%	6
75-100%	3.3%	1
	answered question	30
	skipped question	55

### 12. 12. What has been your attendance status at MSU?

Response Count	Response Percent			
84	98.8%			Primarily full-time
1	1.2%		0	Primarily part-time
85	ed question	answei		
0	ed question	skipp		

2016-17 Âé¶1´S Atior Survey

### 13. 13. In which Residential College are you a member?

		Response Percent	Response Count
Do not know		7.1%	6
Clark College		15.3%	13
Elizabeth College		11.8%	10
Franklin-Springer Colleges		7.1%	6
Hart College		11.8%	10
Hester College		7.1%	6
Regents College		9.4%	8
Richmond College		21.2%	18
White College		9.4%	8
	а	nswered question	85
		skipp <mark>e</mark> d question	0
		skipped question	

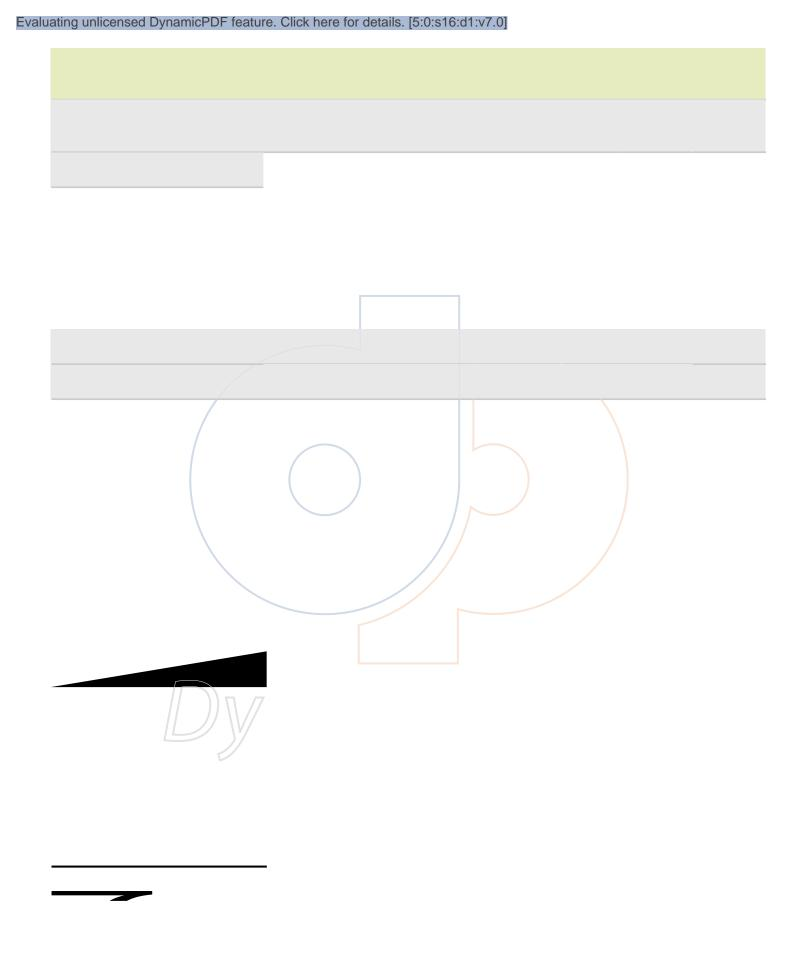
13. 13. In which Residential College are you a member?	
answered question	85
skipped question	0

# 14. 14. Have you ever received any type of Financial Aid while at MSU? (scholarships, grants, work-study, etc.)

		Response Percent	Response Count
Yes		85.9%	73
No		14.1%	12
	ans	wered question	8
	si	tipped question	C

15. 15. How many years will it take you to complete your degree from the point of your initial enrollment in college (including any time at a previous institution)?

	Respons Percen	
Two	7.1	% 6
Three	20.2	% 17
Four	54.8	% 46
Five	13.1	% 11
Six	2.4	% 2
More than six	2.4	% 2
	answered question	on 84
	skipped question	on 1



Dy	

Civil Engineering Technology		0.0%	0
(bachelor's)			
Communication Disorders		0.0%	0
Community Health		0.0%	0
Computer Information Systems		0.0%	0
Computer Science		0.0%	0
Creative Writing (BFA)		0.0%	0
Criminal Justice		0.0%	0
Economics		0.0%	0
Electromechanical Engineering Technology		0.0%	0
Elementary School Education		0.0%	0
Engineering Graphics & Design		0.0%	0
Engineering Physics		0.0%	0
English		0.0%	0
English Education (TESOL)		0.0%	0
Exercise Science		0.0%	0
Finance		0.0%	0
French		0.0%	0
General Studies (associate's)		0.0%	0
Geosciences		0.0%	0
German		0.0%	0
	answere	ed question	85
	skipp	ed question	0

0	0.0%	Graphic Communications Media
0	0.0%	Health & Physical Education
0	0.0%	Health Information Administration
0	0.0%	History
0	0.0%	Industrial Technology (associate's)
0	0.0%	Integrated Studies (BIS)
0	0.0%	Interdisciplinary Early Childhood Education
0	0.0%	Interior Design
0	0.0%	International Business
0	0.0%	International Studies
0	0.0%	Japanese
0	0.0%	Journalism
0	0.0%	Learning & Behavior Disorders
0	0.0%	Liberal Arts
0	0.0%	Logistics & Supply Chain Management
0	0.0%	Management
0	0.0%	Manufacturing Technology
0	0.0%	Marketing
0	0.0%	Mathematics
85	nswered question	
0	skipped question	

Middle School Education			0.0%	0
Music			0.0%	0
Music Business			0.0%	0
Nonprofit Leadership Studies			0.0%	0
Nursing			0.0%	0
Nursing/RN to BSN			0.0%	0
Nutrition, Dietetics, & Food Mgmt			0.0%	0
Occupational Safety and Health			0.0%	0
Organizational Communication			0.0%	0
Philosophy			0.0%	0
Physics			0.0%	0
Political Science			0.0%	0
Psychology			0.0%	0
Public Administration			0.0%	0
Public Relations			0.0%	0
Rec2059095 & Leisure Servicel	411.088 548.113   0 548.113   h W n	Q BT 0 0 0 rg 0 0 0 RG 0.	985 w /GS0 gs /	T1_1 6.7
e e g				

85	answered question	
0	skipped question	



	Response Percent	Respons Count
Did not change major/area	67.1%	5
id not initially declare major/area	0.0%	
Changed major/area	32.9%	2
	answered question	8
	skipped question	
Dy		

Dy

### 22. 24. What time would you have preferred?

Response Count	Response Percent	
0	0.0%	Late afternoon
1	50.0%	Evening
0	0.0%	Weekend
1	50.0%	During the day
0	0.0%	Online
2	answered question	
83	skipped question	

# 23. 25. Which best describes the location where you completed the majority of your courses?

	Response Percent	Response Count
Murray	98.8%	84
Paducah	0.0%	0
Ft. Campbell	0.0%	0
Madisonville	0.0%	0
Hopkinsville	0.0%	0
Henderson	0.0%	0
Online	0.0%	0
Other (please specify)	1.2%	1
	answered question	85
	skipped question	0

### 24. 26. Did you take any online courses while at Murray State?

Response Count	Response Percent			
78	91.8%		Yes	
7	8.2%		No	
85	ered question	answe		
0	ped question	skipp		

# 25. 27. Did it take you an extra semester or more to complete degree requirements at Murray State?

Respons Count	Response Percent			
	j			
8	ed question	answer		
	ed question	skipp		

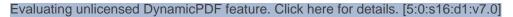
#### 26. 28. Why did it take you an extra semester or more? Response Response Percent Count Work obligation limited my 4.8% 1 enrollment. Family obligations limited my 9.5% 2 enrollment. Tuition and other costs of 9.5% 2 attendance limited my enrollment. A decision to change majors 23.8% 5 added to my requirements. A required course or courses 28.6% 6 were not offered. Credits were lost transferring to 9.5% 2 Murray State. Other (please specify) 23.8% 5 21 answered question skipped question 64

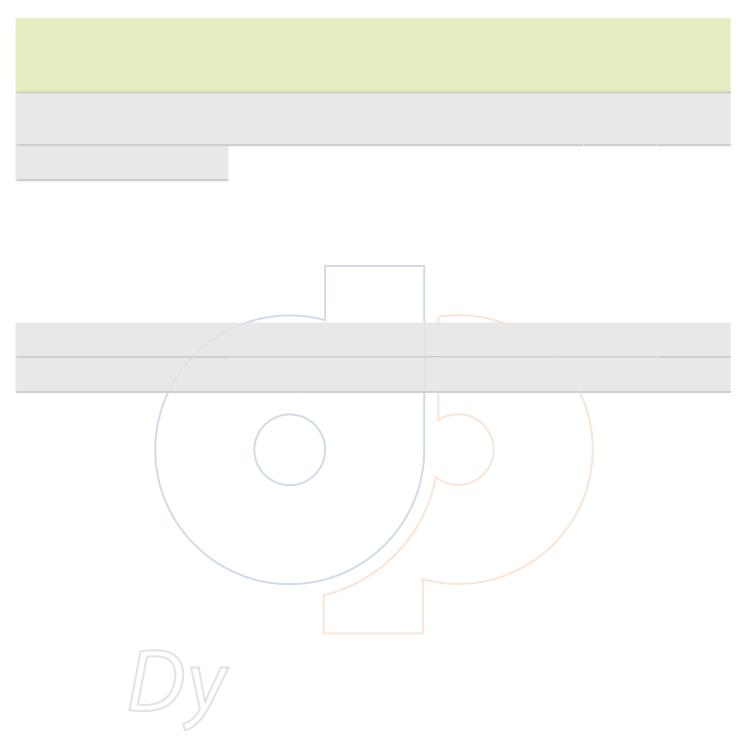
26. 28. Why did it take you an extra semester or more?	
answered question	21
skipped question	64

## 27. 29. Did you have trouble getting any course(s) you needed while at Murray State?

	Response			
Count	Percent			
2	29.4%			Yes
6	70.6%			No
8	ered question	answ		
	ped question	skip		
		se?	trouble getting the cou	). Why did you have
Respons	Response			
Count	Percent			

The course was not offered the semester I needed it.	28.0%	7
The course was not offered at hours convenient to my work schedule.	4.0%	1
The course was not offered at hours suitable for my school schedule.	20.0%	5
All course sections were closed.	44.0%	11
I was unaware of the prerequisites for the course.	4.0%	1
	answered question	25
	skipped question	60






# 31. 33. Which statement best describes your experience with academic advising in your major/area?


		Response Percent	Response Count
Cannot judge; I did not make use of the opportunity.		2.4%	2
I was satisfied with information my			
	answer	ed question	84
	skipp	ed question	1
Dy			

;129ad6incomple7 0 o8.1islead 41I 411.088 548.1314(84)Tj ET Q Q q3.6n Q BT 0 0 0 rg 0 0 0 RG 0.985 w

# 31. 33. Which statement best describes your experience with academic advising in your major/area?

answered question 84





## 32. Questions 34-48 For each of these items, indicate the extent to which you were satisfied.


				skipped	I question	2
				answered	I question	83
48. Computer, individual and group work spaces available within University Libraries (Waterfield, Pogue and Overby)	29.3% (24)	64.6% (53)	6.1% (5)	0.0% (0)	3.23	82
47. Access to on-hand or electronic library resources	31.3% (26)	61.4% (51)	7.2% (6)	0.0% (0)	3.24	83
46 Effectiveness of library personnel in meeting your information needs	31.7% (26)	63.4% (52)	4.9% (4)	0.0% (0)	3.27	82

33. Questions 49-55 University Studies is designed to offer you a broad base of skills and knowledge and to prepare you for upper division study. Please indicate how effective University Studies at Murray State was in helping you achieve these goals.

	Very effective	Effective	Ineffective	Very ineffective	Rating Average	Rating Count
49. Writing skills	23.8% (19)	73.8% (59)	2.5% (2)	0.0% (0)	3.21	80
50. Speaking skills	27.5% (22)	68.8% (55)	2.5% (2)	1.3% (1)	3.23	80
51. Critical thinking skills	27.5% (22)	68.8% (55)	2.5% (2)	1.3% (1)	3.23	80
52. Technology skills/computer skills	27.8% (22)	65.8% (52)	5.1% (4)	1.3% (1)	3.20	79
53. General knowledge in the liberal arts and sciences	23.8% (19)	66.3% (53)	6.3% (5)	3.8% (3)	3.10	80
54. International perspectives	21.3% (17)	66.3% (53)	6.3% (5)	6.3% (5)	3.03	80
55. Stimulation of interest in areas outside your chosen field of study	25.0% (20)	65.0% (52)	6.3% (5)	3.8% (3)	3.11	80
				answere	ed question	80
				skippe	ed question	5

34. Questions 56-89For each of these services, activities or programs that you used, please indicate the extent to which you were satisfied that they met your needs. For those that you did not use, mark the "Did Not Use" option.

	Very satisfied	Satisfied	Dissatisfied	Very dissatisfied	Did Not Use	Rating Average	Rating Count
56. African-American/Multicultural Student Services	1.3% (1)	5.0% (4)	0.0% (0)	0.0% (0)	93.8% (75)	3.20	80
57. Blackboard/Canvas	33.8% (27)	63.8% (51)	2.5% (2)	0.0% (0)	0.0% (0)	3.31	80
58. Career Services Office	15.0% (12)	47.5% (38)	1.3% (1)	0.0% (0)	36.3% (29)	3.22	80
59. Cultural programming and activities	6.3% (5)	11.3% (9)	1.3% (1)	0.0% (0)	81.3% (65)	3.27	80
60. Degree audit (MAP report)	45.0% (36)	47.5% (38)	1.3% (1)	0.0% (0)	6.3% (5)	3.47	80
61. Financial Aid Office customer service	18.8% (15)	50.0% (40)	8.8% (7)	2.5% (2)	20.0% (16)	3.06	80
62. Dining Services	17.5% (14)	58.8% (47)	5.0% (4)	0.0% (0)	18.8% (15)	3.15	80
63. Graduation Office	18.8% (15)	56.3% (45)	1.3% (1)	0.0% (0)	23.8% (19)	3.23	80
64. Greek life and activities	11.3% (9)	16.3% (13)	0.0% (0)	5.0% (4)	67.5% (54)	3.04	80
65. Health Services	16.5% (13)	49.4% (39)	5.1% (4)	0.0% (0)	29.1% (23)	3.16	79
66. Honor Societies/Departmental Clubs/Special Interest Organizations	18.8% (15)	32.5% (26)	1.3% (1)	1.3% (1)	46.3% (37)	3.28	80
67. International programs and activities	7.5% (6)	15.0% (12)	0.0% (0)	0.0% (0)	77.5% (62)	3.33	80
					answere	d question	80
					skippe	d question	5





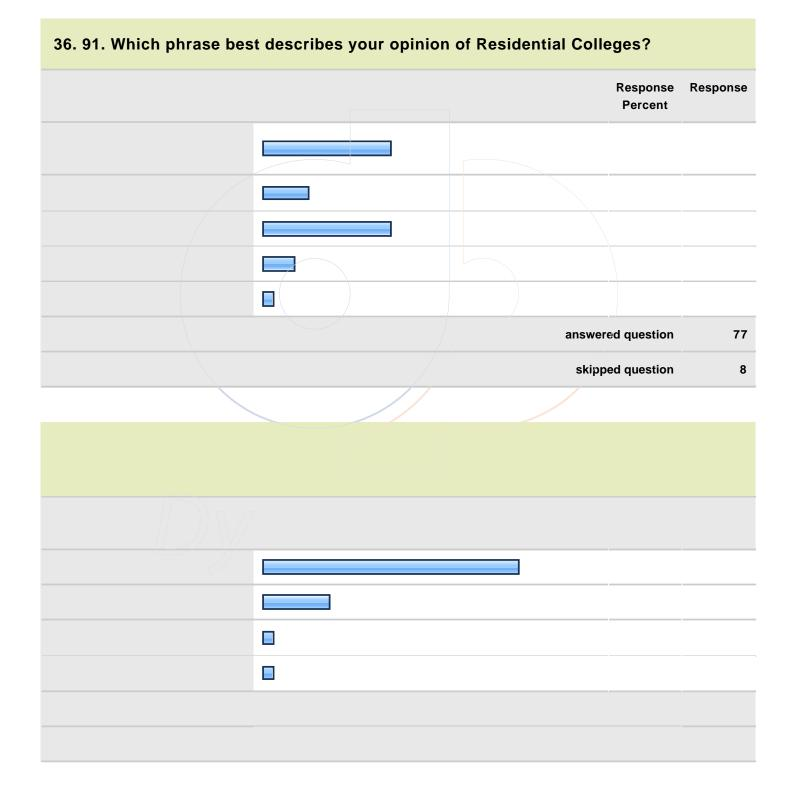


### 35. 90. To what extent did you participate in Residential College activities?

	Response Percent	Response Count
Did not participate	53.2%	41
Frequently	7.8%	6
Occasionally	19.5%	15
Seldom	19.5%	15
	answered question	77
	skipped question	8
Dy		

### 35. 90. To what extent did you participate in Residential College activities?

answered	question	77
answereu	question	



38. Questions 93-102 The University has formulated ten desired "Characteristics of the Murray State University Graduate." Please indicate how effective your MSU experience was in enhancing your abilities in each area.

	Very effective	Effective	Ineffective	Very ineffective	Rating Average	Rating Count
93. Engage in mature, independent and creative thought and express that thought effectively in oral and written communication;	31.5% (23)	65.8% (48)	2.7% (2)	0.0% (0)	3.29	73
94. Understand and apply the critical and scientific methodologies that academic disciplines employ to discover knowledge and ascertain its validity;	31.5% (23)	61.6% (45)	6.8% (5)	0.0% (0)	3.25	73
95. Apply sound standards of information gathering, analysis and evaluation to reach logical decisions;	31.5% (23)	65.8% (48)	2.7% (2)	0.0% (0)	3.29	73
96. Understand the roles and applications of science and technology in the solution of the problems of a changing world;	34.2% (25)	61.6% (45)	4.1% (3)	0.0% (0)	3.30	73
97. Demonstrate a critical understanding of the world's historical, literary, philosophical and artistic traditions;	26.8% (19)	63.4% (45)	9.9% (7)	0.0% (0)	3.17	71
98. Understand the dynamics of cultural diversity, of competing economic and political systems, and of complex moral and ethical issues;	29.2% (21)	63.9% (46)	5.6% (4)	1.4% (1)	3.21	72
99. Understand the nature of and engage in ethical behavior and responsible citizenship;	28.8% (21)	65.8% (48)	4.1% (3)	1.4% (1)	3.22	73
				answere	ed question	73
				skinne	ed question	12

38. Questions 93-102 The University has formulated ten desired "Characteristics of the Murray State University Graduate." Please indicate how effective your MSU experience was in enhancing your abilities in each area.

100. Understand the importance of the behaviors necessary to maintain a healthy lifestyle;	32.9% (24)	58.9% (43)	5.5% (4)	2.7% (2)	3.22	73
101. Demonstrate mastery of a chosen field of study;	43.8% (32)	53.4% (39)	2.7% (2)	0.0% (0)	3.41	73
102. Value intellectual pursuit and continuous learning in a changing world.	35.6% (26)	57.5% (42)	6.8% (5)	0.0% (0)	3.29	73
				answered	d question	73
				skipped	d question	12

Evaluating unlicensed DynamicPDF feature	e. Click here for details. [5:0:s16:d1:v7.0]





## 41. 105. If you intend to work full-time, what do you expect your salary to be?

Above \$75,000       1.4%         \$65,000 - \$75,000       2.7%         \$55,000 - \$64,999       5.5%         \$45,000 - \$54,999       21.9%         \$35,000 - \$44,999       20.5%         \$25,000 - \$34,999       26.0%         Below \$25,000       1.4%         Does not apply       20.5%         answered question		Response Percent	Response Count
\$55,000 - \$64,999       5.5%         \$45,000 - \$54,999       21.9%         \$35,000 - \$44,999       20.5%         \$25,000 - \$34,999       26.0%         Below \$25,000       1.4%         Does not apply       20.5%         Image: State of the state	Above \$75,000	1.4%	1
\$45,000 - \$54,999       21.9%         \$35,000 - \$44,999       20.5%         \$25,000 - \$34,999       26.0%         Below \$25,000       1.4%         Does not apply       20.5%         Image: I	\$65,000 - \$75,000	2.7%	2
\$35,000 - \$44,999       20.5%         \$25,000 - \$34,999       26.0%         Below \$25,000       1.4%         Does not apply       20.5%         answered question	\$55,000 - \$64,999	5.5%	4
\$25,000 - \$34,999       26.0%         Below \$25,000       1.4%         Does not apply       20.5%         answered question	\$45,000 - \$54,999	21.9%	16
Below \$25,000    1.4%      Does not apply    20.5%      answered question	\$35,000 - \$44,999	20.5%	15
Does not apply     20.5%       answered question	\$25,000 - \$34,999	26.0%	19
answered question	Below \$25,000	1.4%	1
	Does not apply	20.5%	15
skipped question		answered question	73
		skipped question	12

### 41. 105. If you intend to work full-time, what do you expect your salary to be?

answered	question	73
answered	question	73

# 42. 106. If you intend to continue your education, please indicate which statement best describes the institution you will attend.

		Response Percent	Response Count
Murray State University		26.0%	19
University/College in Kentucky		5.5%	4
University/College outside Kentucky		17.8%	13
Does not apply		50.7%	37
	answer	ed question	73
	skipp	ed question	12

### 43. 107. "I would recommend Murray State University to a prospective student."

	Response Percent	Response Count
Strongly agree	71.6%	53
Agree	24.3%	18
Disagree	1.4%	1
Strongly disagree	2.7%	2
	answered question	74
	skipped question	11



Accounting Accounting	
answered question skipped question	0 85

Career & Technical Education (associate's)			0.0%	(
Career & Technical Education (bachelor's)			0.0%	(
Criminal Justice			0.0%	(
Elementary School Education			0.0%	(
Health & Physical Education			0.0%	(
Interdisciplinary Early Childhood Education			0.0%	(
Learning & Behavior Disorders			0.0%	
Middle School Education			0.0%	
		/		

Sociology				
	/			
			ed question	0
		skippe	ed question	85

