






	ation at MSU?	5. 5. What is your residen
Response Count	Response Percent	
7	77.8%	In-state
2	22.2%	Out-of-state
0	0.0%	International
9	answered question	
0	skipped question	
		Dy



8. 8. Has either of your parents received a degree from MSU?

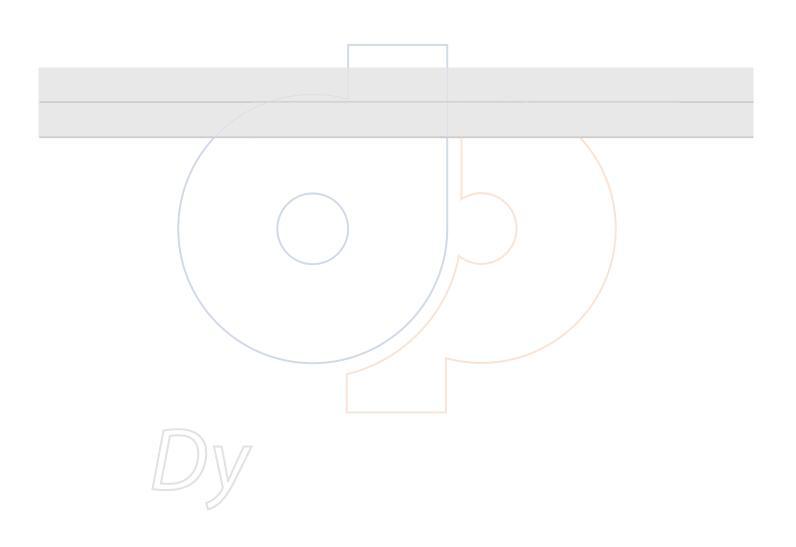
Response Count	Response Percent	
1	11.1%	Yes
8	88.9%	No
9	answered question	
0	skipped question	

9. 9. What was your original entry status to N	ISU?	
	Response Percent	Response Count
Freshman	88.9%	8
Transfer from community college/technical school	11.1%	1
Transfer from 4-yr institution	0.0%	0
	answered question	9
	skipped question	0

10. 10. How many	credits were	transferred?
------------------	--------------	--------------

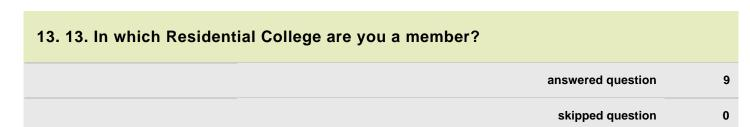
	Response Percent	Response Count
12 or fewer	100.0%	1
13-30	0.0%	0
31-60	0.0%	0
Over 60	0.0%	0
	answered question	1
	skipped question	8


Global Languages & Theatre Arts



13. 13. In which Residential College are you a member?


	Response Percent	Respons Count
Do not know	0.0%	
Clark College	0.0%	
Elizabeth College	22.2%	
Franklin-Springer Colleges	11.1%	
Hart College	11.1%	
Hester College	22.2%	
Regents College	22.2%	
Richmond College	11.1%	
White College	0.0%	
	answered question	
	skipped question	

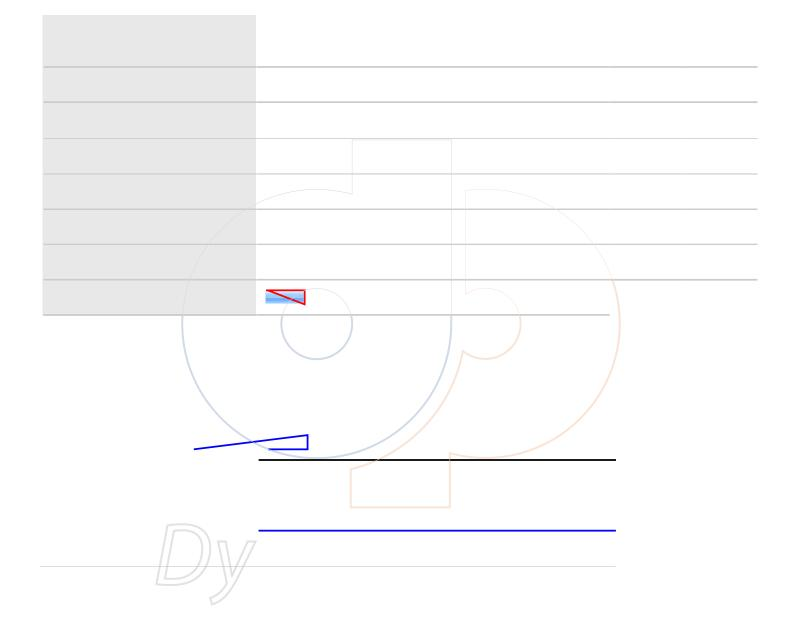


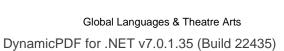


16. 16. In what range does your grade point average fall?

		sponse ercent	Response Count
Less than 2.00		0.0%	0
2.00-2.50		0.0%	0
2.51-3.00		11.1%	1
3.01-3.50		55.6%	5
3.51-4.00		33.3%	3
	answered qu	uestion	9
	skipped qu	uestion	0








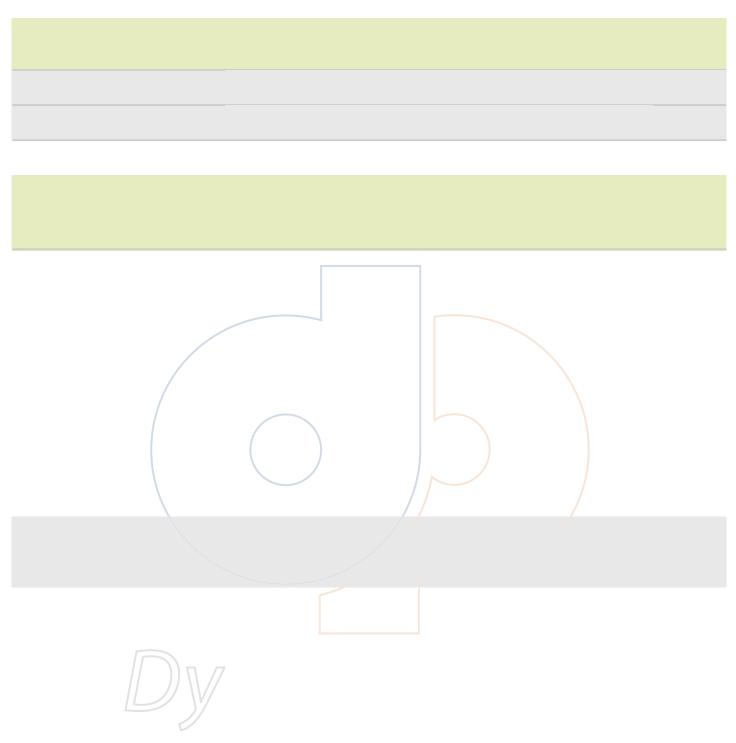
Middle School Education			0.0%	0
Music			0.0%	0
Music Business			0.0%	0
Nonprofit Leadership Studies			11.1%	1
Nursing			0.0%	0
Nursing/RN to BSN			0.0%	0
Nutrition, Dietetics, & Food Mgmt			0.0%	0
Occupational Safety and Health			0.0%	0
Organizational Communication			0.0%	0
Philosophy			0.0%	0
Physics			0.0%	0
Political Science	/		0.0%	0
Psychology			0.0%	0
Public Administration			0.0%	0
Public Relations			11.1%	1
Recreation & Leisure Services			0.0%	0
Social Work			0.0%	0 0
		a	nswered question	9
			skipped question	0

Television Production	0.0%	0
Theatre	11.1%	1
Wildlife & Conservation Biology	0.0%	0
	answered question	9
	skipped question	0

18. 20. What is the highest degree you eventually hope to receive?

			Response Percent	Response Count
Associate			0.0%	0
Baccalaureate	-	■ / /	44.4%	4
Graduate	=		44.4%	4
Professional			11.1%	1
		answe	red question	9
		skipp	ed question	0



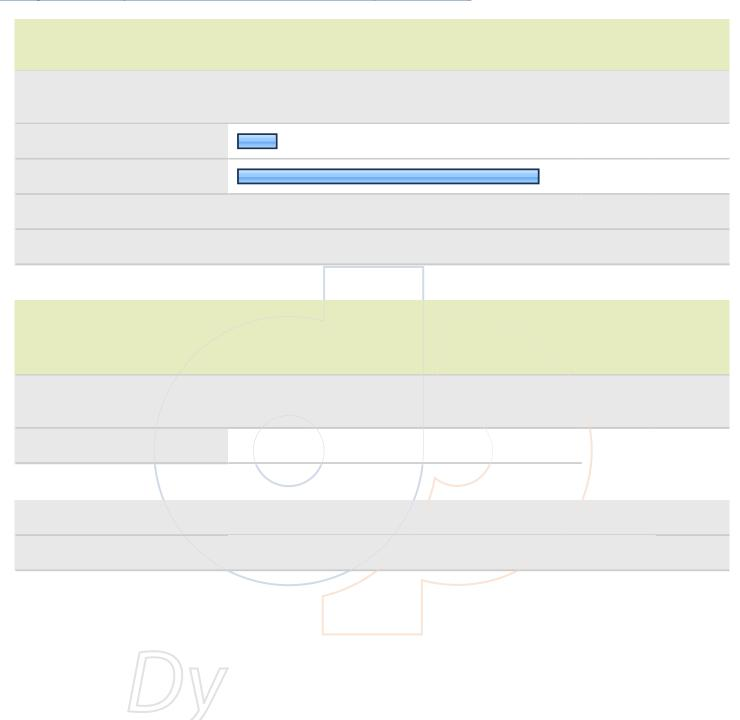



22. 24. What time would you have preferred?

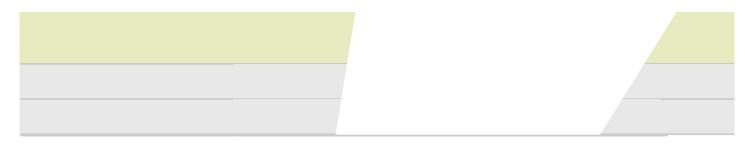
Response Count	Response Percent	
0	0.0%	Late afternoon
0	0.0%	Evening
0	0.0%	Weekend
0	0.0%	During the day
0	0.0%	Online
0	answered question	
9	skipped question	

23. 25. Which best describes the location where you completed the majority of your courses?

		Response Percent	Response Count
Murray		100.0%	9
Paducah		0.0%	0
Ft. Campbell		0.0%	0
Madisonville		0.0%	0
Hopkinsville		0.0%	0
Henderson		0.0%	0
Online		0.0%	0
Other (please specify)		0.0%	0
	answere	ed question	9
	skippe	ed question	0










29. 31. Which statement b coop/internship?	est describe	s your expe	rience with off	-camp	us	
					Response Percent	Response
				answere	d question	9
				skippe	ed question	0



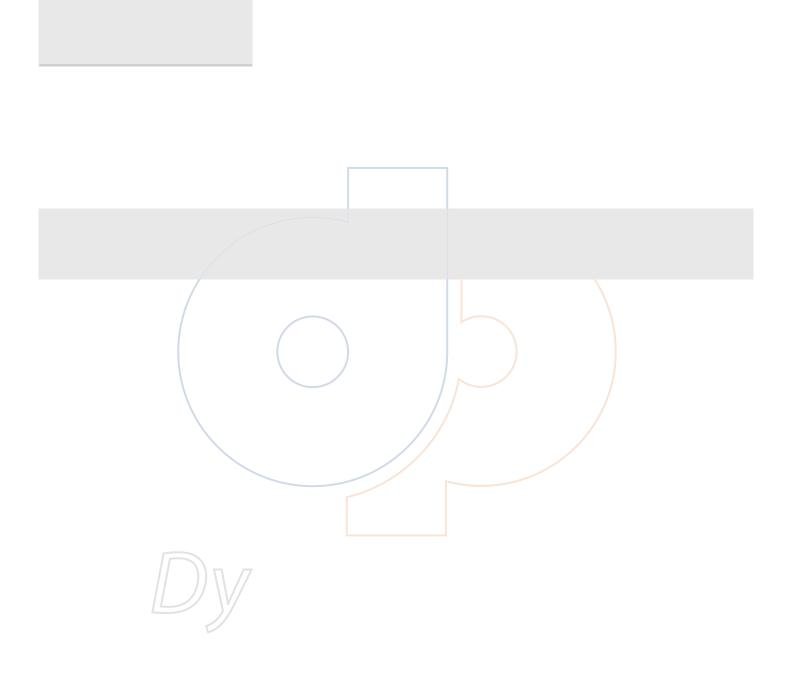
31. 33. Which statement best describes your experience with academic advising in your major/area?

9	answered question	
0	skipped question	



32. Questions 34-48 For each of these items, indicate the extent to which you were satisfied.

	Very satisfied	Satisfied	Dissatisfied	Very dissatisfied	Rating Average	Rating Count
34. Class size relative to type of course	62.5% (5)	37.5% (3)	0.0% (0)	0.0% (0)	3.63	
35. Out-of-class availability of faculty	37.5% (3)	62.5% (5)	0.0% (0)	0.0% (0)	3.38	
36. Effectiveness of your high						
					/	
Dy						
					ed question ed question	




34. Questions 56-89For each of these services, activities or programs that you used, please indicate the extent to which you were satisfied that they met your needs. For those that you did not use, mark the "Did Not Use" option.


	Very satisfied	Satisfied	Dissatisfied	Very dissatisfied	Did Not Use	Rating Average	Rating Count
56. African-American/Multicultural Student Services	12.5% (1)	0.0% (0)	12.5% (1)	0.0% (0)	75.0% (6)	3.00	٤
57. Blackboard/Canvas	25.0% (2)	75.0% (6)	0.0% (0)	0.0% (0)	0.0% (0)	3.25	8
58. Career Services Office	12.5% (1)	50.0% (4)	12.5% (1)	0.0% (0)	25.0%		
ee y							
					answere	d question	
					skippe	d question	

69. Internet and wireless access for study and research needs	12.5% (1)	50.0% (4)	12.5% (1)	25.0% (2)	0.0% (0)	2.50	8
70. Intramural Sports and Recreation	0.0% (0)	50.0% (4)	0.0% (0)	0.0% (0)	50.0% (4)	3.00	8
71. LGBT programs	0.0% (0)	12.5% (1)	0.0% (0)	0.0% (0)	87.5% (7)	3.00	8

72/GS q q 0.98917 0 0 -r3 0 Td (0.0% (0) Ce2067/Develop0 0 -0.98917 0 540 cm 0 0 m 409.438 0 I 409.438 545.912 I 0 545.912 I 0

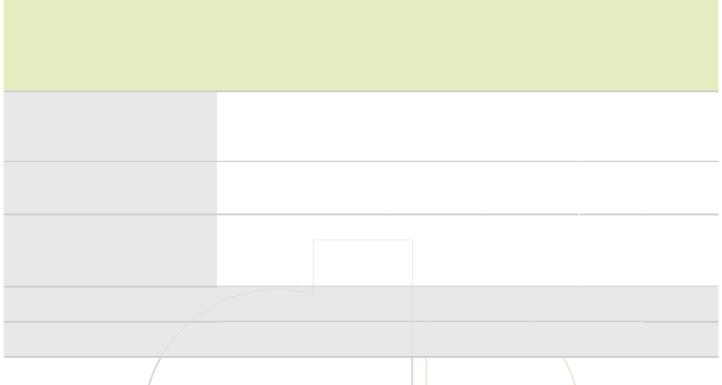







38. Questions 93-102 The University has formulated ten desired "Characteristics of the Murray State University Graduate." Please indicate how effective your MSU experience was in enhancing your abilities in each area.

	Very effective	Effective	Ineffective	Very ineffective	Rating Average	Rating Count	
93. Engage in mature, independent and creative thought and express that thought effectively in oral and written communication;	50.0% (4)	50.0% (4)	0.0% (0)	0.0% (0)	3.50	8	
94. Understand and apply the critical and scientific methodologies that academic disciplines employ to discover knowledge and ascertain its validity;	50.0% (4)	50.0% (4)	0.0% (0)	0.0% (0)	3.50	8	
95. Apply sound standards of information gathering, analysis and evaluation to reach logical decisions;	37.5% (3)	62.5% (5)	0.0% (0)	0.0% (0)	3.38	8	
96. Understand the roles and applications of science and technology in the solution of the problems of a changing world;	37.5% (3)	50.0% (4)	12.5% (1)	0.0% (0)	3.25	8	
97. Demonstrate a critical understanding of the world's historical, literary, philosophical and artistic traditions;	50.0% (4)	50.0% (4)	0.0% (0)	0.0% (0)	3.50	8	
98. Understand the dynamics of cultural diversity, of competing economic and political systems, and of complex moral and ethical issues;	62.5% (5)	25.0% (2)	12.5% (1)	0.0% (0)	3.50	8	
99. Understand the nature of and engage in ethical behavior and responsible citizenship;	50.0% (4)	50.0% (4)	0.0% (0)	0.0% (0)	3.50	8	
				answere	ed question	8	
	skipped question						





39. 103. What do you expect to do after you graduate? Response I am unsure of my immediate plans.

Evaluating unlicensed DynamicPDF feature. Click here for details. [5:0:s16:d1:v7.0]

I will look for a job.	50.0%	4
I will continue working in the position I now have.	0.0%	0
I will work at a position I recently accepted.	12.5%	1
I will do additional undergraduate work.	0.0%	0
I will go to graduate school.	25.0%	2
I will go to law school.	0.0%	%
	answered question	8
	skipped question	1

position I now have. I will continue working in the

4

Response

Count

1

Percent

12.5%

39. 103. What do you expect to do after you graduate?	
answered question	8
skipped question	1

40. 104. If you are already employed, how closely related is your job to your field of study?

		Response Percent	Response Count
Extremely close		0.0%	0
Somewhat close		0.0%	0
		answered question	8
		skipped question	1

41. 105. If you intend to work full-time, what do you expect your salary to be?

	Response Percent	Response Count
Above \$75,000	0.0%	0
\$65,000 - \$75,000	12.5%	1
\$55,000 - \$64,999	0.0%	0
\$45,000 - \$54,999	0.0%	0
\$35,000 - \$44,999	37.5%	3
\$25,000 - \$34,999	25.0%	2
Below \$25,000	0.0%	0
Does not apply	25.0%	2
	answered question	8
	skipped question	1
$\square $		

41. 105. If you intend to work full-time, what do you expect your salary to be?

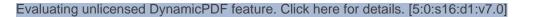
answered question	8
skipped question	1


42. 106. If you intend to continue your education, please indicate which statement best describes the institution you will attend.

		Response Percent	Response Count
Murray State University		0.0%	0
University/College in Kentucky		12.5%	1
University/College outside Kentucky		37.5%	3
Does not apply		50.0%	4
	answ	ere <mark>d</mark> question	8
	skij	oped question	1


43. 107. "I would recommend Murray State University to a prospective student."

	Response Percent	Response Count
Strongly agree	50.0%	4
Agree	50.0%	4
Disagree	0.0%	0
Strongly disagree	0.0%	0
	answered question	8
	skipped question	1





	//	



Meathv& Woitipgo(BEA)adership

		<u> </u>	
	/		

		1
	/ /	
(f)		
Dy		
<u> </u>		
<u> </u>		
		answered question
		answered question

