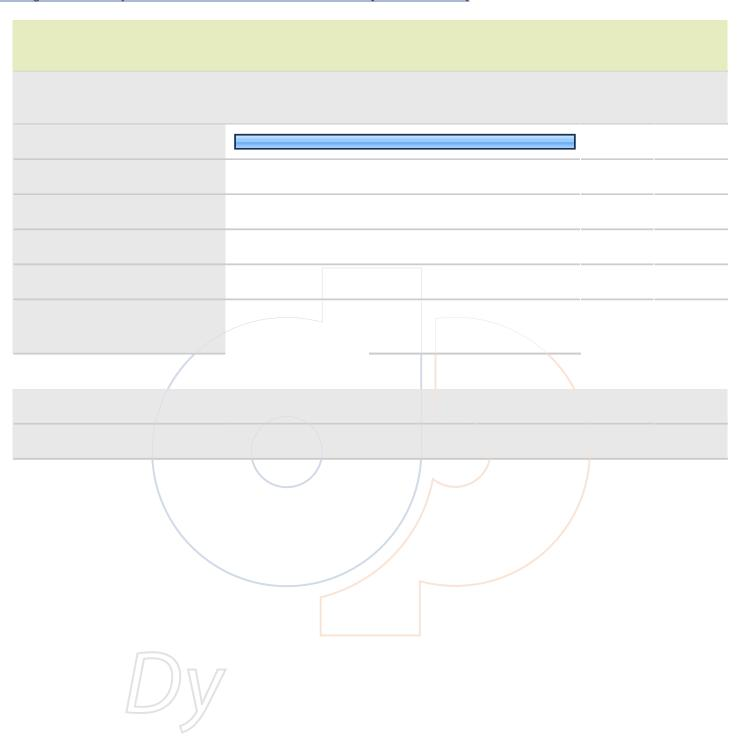
## **MSU Senior Survey**

#### 1. 1. Graduation Date


#### Month

	Мау	August	December	Respons Count
Please select the month and year that you plan to graduate:	71.4% (5)	0.0% (0)	28.6% (2)	
ear				
	2012			
			answered question	
			skipped question	
<del></del>				



### 5. 5. What is your residency classification at MSU?

	Response Percent	Response Count
In-state	71.4%	5
Out-of-state	14.3%	1
International	14.3%	1
	answered question	7
	skipped question	0






# 5. 5. What is your residency classification at MSU? answered question 7 skipped question 0

6. 6. Age			
		Response Percent	Response Count
24 or younger		100.0%	7
25-34		0.0%	0
35-44		0.0%	0
45 or older		0.0%	0
	answer	ed question	7
	skipp	ed question	0


7. 7. Has either of your pa	rents received a bachelor's degree?	
	Response Percent	Response Count
Yes	28.6%	2
No	71.4%	5
	answered question	7
	skipped question	0

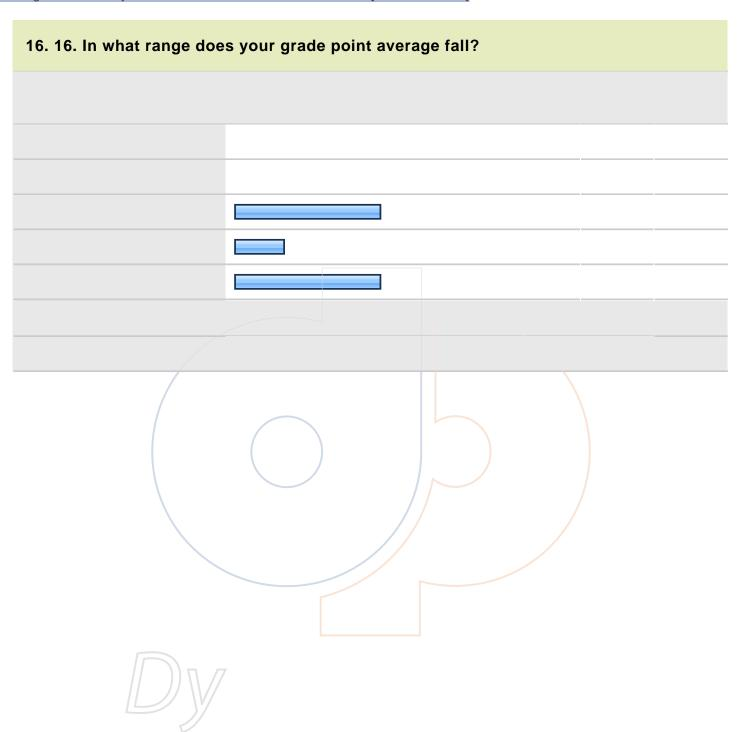



### 13. 13. In which Residential College are you a member?

		Response Percent	Response Count
Do not know		14.3%	1
Clark College		0.0%	0
Elizabeth College		0.0%	0
Franklin-Springer Colleges		14.3%	1
Hart College		42.9%	3
Hester College		14.3%	1
Regents College		0.0%	0
Richmond College		0.0%	0
White College		14.3%	1
	answer	ed question	7
	skipp	ed question	0









17. 17. Please identify the program/major in which you are earning a degree. If you have a double major, check both of your majors. (Note: Liberal Arts and Integrated Studies Students, check Liberal Arts or Integrated Studies. Do not check your field of study as a major.)


Computer Science		0.0%	0
Creative Writing (BFA)		0.0%	0
Oredave Writing (B174)		0.070	
Criminal Justice		14.3%	1
Economics		0.0%	0
Electromechanical Engineering Technology		0.0%	0
Elementary School Education		0.0%	0
Engineering Graphics & Design		0.0%	0
Engineering Physics		0.0%	0
English		0.0%	0
English Education (TESOL)		0.0%	0
Exercise Science		0.0%	0
Finance		0.0%	0
French		0.0%	0
General Studies (associate's)		0.0%	0
Geosciences		0.0%	0
German		0.0%	0
	answered	question	7

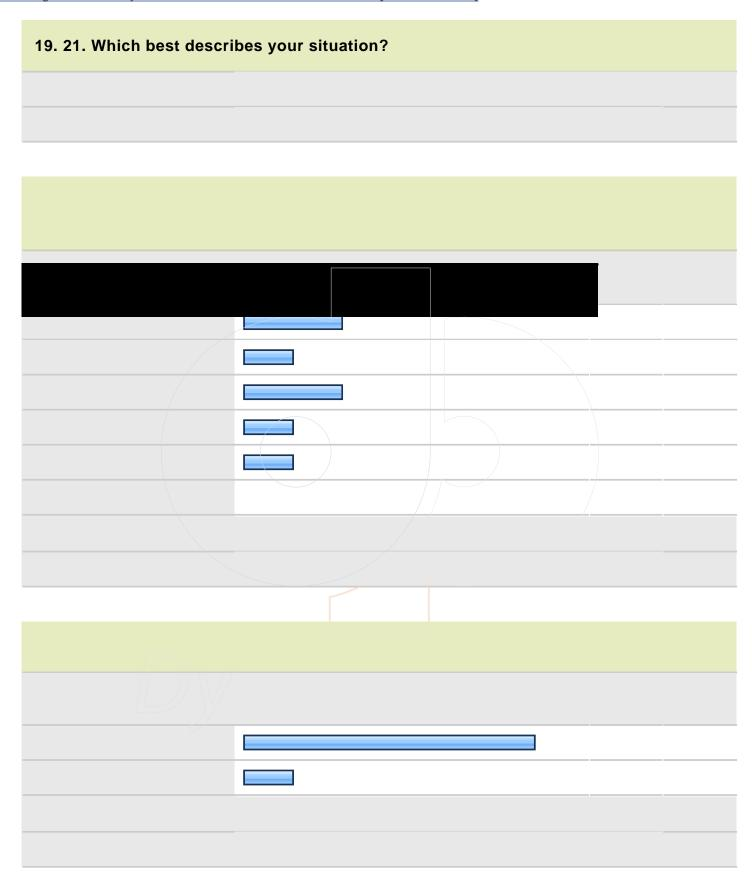
## 17. 17. Please identify the program/major in which you are earning a degree. If you have a double major, check both of your majors. (Note: Liberal Arts and Integrated Studies Students, check Liberal Arts or Integrated Studies. Do not check your field of study as a major.)

Graphic Communications Media	0.0%	0
Health & Physical Education	0.0%	0
Health Information Administration	0.0%	0
History	0.0%	0
Industrial Technology (associate's)	0.0%	0
Integrated Studies (BIS)	0.0%	0
Interdisciplinary Early Childhood Education	0.0%	0
Interior Design	0.0%	0
International Business	0.0%	0
International Studies	0.0%	0
Japanese	0.0%	0
Journalism	0.0%	0
Learning & Behavior Disorders	0.0%	0
Liberal Arts	0.0%	0
Logistics & Supply Chain Management	0.0%	0
Management	0.0%	0
Manufacturing Technology	0.0%	0
Marketing	0.0%	0
Mathematics	0.0%	0
	answered question	7
	skipped question	0

17. 17. Please identify the program/major in which you are earning a degree. If you have a double major, check both of your majors. (Note: Liberal Arts and Integrated Studies Students, check Liberal Arts or Integrated Studies. Do not check your field of study as a major.)

Middle School Education	C	0.0%
Music	C	0.0%
Music Business	С	0.0%
Nonprofit Leadership Studies	C	0.0%
Nursing	C	0.0%
Nursing/RN to BSN	C	0.0%
Nutrition, Dietetics, & Food Mgmt	C	0.0%
Occupational Safety and Health	C	0.0%
Organizational Communication	C	0.0%
Philosophy	C	0.0%
Physics		0.0%
Political Science		0.0%
Psychology		0.0%
Public Administration	C	0.0%
Public Relations	С	0.0%
	answered ques	tion 7
	skipped ques	
	Shippou quod	






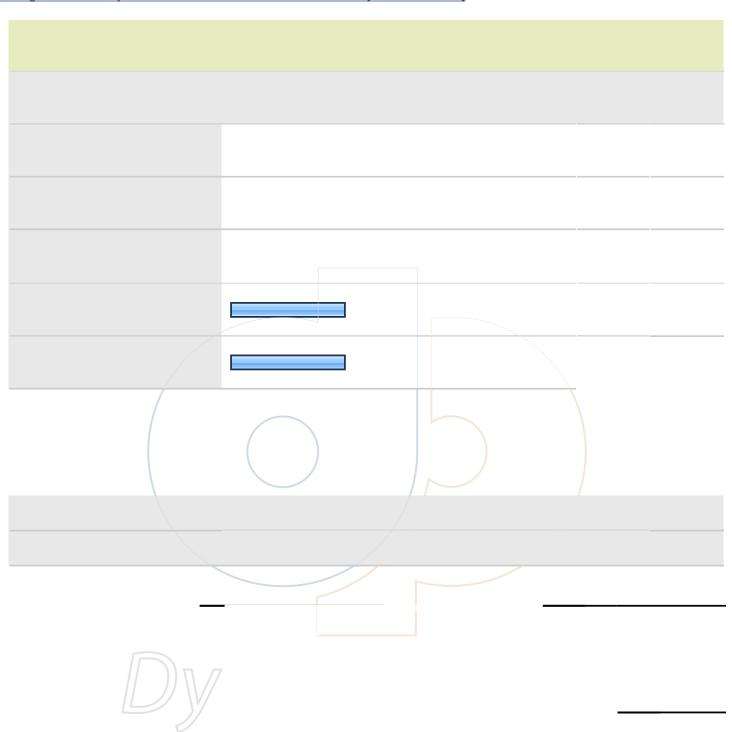
### 22. 24. What time would you have preferred?

	Response Percent	Response Count
Late afternoon	0.0%	0
Evening	100.0%	1
Weekend	0.0%	0
During the day	0.0%	0
Online	0.0%	0
	answered question	1
	skipped question	6

## 23. 25. Which best describes the location where you completed the majority of your courses?

		Response Percent	Response Count
Murray		100.0%	7
Paducah		0.0%	0
Ft. Campbell		0.0%	0
Madisonville		0.0%	0
Hopkinsville		0.0%	0
Henderson		0.0%	0
Online		0.0%	0
Other (please specify)		0.0%	0
	a	nswered question	7
		skipped question	0





# 26. 28. Why did it take you an extra semester or more? answered question 3 skipped question 4

### 27. 29. Did you have trouble getting any course(s) you needed while at Murray State?

		Response Percent	Response Count
Yes		28.6%	2
No		71.4%	5
	answe	ed question	7
	skipp	ed question	0

### 28. 30. Why did you have trouble getting the course?


	Response Percent	Response Count
The course was not offered the semester I needed it.	50.0%	1
The course was not offered at hours convenient to my work schedule.	0.0%	0
The course was not offered at hours suitable for my school schedule.	50.0%	1
All course sections were closed.	0.0%	0
I was unaware of the prerequisites for the course.	0.0%	0
	answered question	2
	skipped question	5


## 29. 31. Which statement best describes your experience with off-campus coop/internship?

	Response Percent	Response Count
Cannot judge; I did not have one.	57.1%	4
My experience was very valuable.	14.3%	1
My experience was valuable.	28.6%	2
My experience was of little value.	0.0%	0
My experience was of no value.	0.0%	0
	answered question	7
	skipped question	0

## 30. 32. Which statement best describes your experience with on-campus faculty-directed research, scholarly, or creative project?

	Respon	-
Cannot judge; I did not have one.	14.3	% 1
My experience was very valuable.	14.3	% 1
My experience was valuable.	71.4	% 5
My experience was of little value.	0.0	0
My experience was of no value.	0.0	0
	answered questi	on 7
	skipped questi	on 0





32. Questions 34-48 For estimates satisfied.	each of these items, indic	ate the extent to which you were

## 32. Questions 34-48 For each of these items, indicate the extent to which you were satisfied.

46 Effectiveness of library personnel in meeting your information needs	0.0% (0)	100.0% (6)	0.0% (0)	0.0% (0)	3.00	6
47. Access to on-hand or electronic library resources	0.0% (0)	100.0% (6)	0.0% (0)	0.0% (0)	3.00	6
48. Computer, individual and group work spaces available within University Libraries (Waterfield, Pogue and Overby)	16.7% (1)	66.7% (4)	16.7% (1)	0.0% (0)	3.00	6
				answered	question	6
				skipped	question	1

## 33. Questions 49-55 University Studies is designed to offer you a broad base of skills and knowledge and to prepare you for upper division study. Please indicate how effective University Studies at Murray State was in helping you achieve these goals.


	Very effective	Effective	Ineffective	Very ineffective	Rating Average	Rating Count
49. Writing skills	16.7% (1)	66.7% (4)	16.7% (1)	0.0% (0)	3.00	6
50. Speaking skills	16.7% (1)	66.7% (4)	0.0% (0)	16.7% (1)	2.83	6
51. Critical thinking skills	33.3% (2)	66.7% (4)	0.0% (0)	0.0% (0)	3.33	6
52. Technology skills/computer skills	16.7% (1)	83.3% (5)	0.0% (0)	0.0% (0)	3.17	6
53. General knowledge in the liberal arts and sciences	16.7% (1)	83.3% (5)	0.0% (0)	0.0% (0)	3.17	6
54. International perspectives	16.7% (1)	66.7% (4)	0.0% (0)	16.7% (1)	2.83	6
55. Stimulation of interest in areas outside your chosen field of study	16.7% (1)	66.7% (4)	0.0% (0)	16.7% (1)	2.83	6
				answere	ed question	6
				skippe	ed question	1

34. Questions 56-89For each of these services, activities or programs that you used, please indicate the extent to which you were satisfied that they met your needs. For those that you did not use, mark the "Did Not Use" option.

	Very satisfied	Satisfied	Dissatisfied	d dissatisfied	Did Not Use	Rating Average	Rating Count
56. African-American/Multicultural Student Services	0.0% (0)	16.7% (1)	0.0% (0)	0.0% (0)	83.3% (5)	3.00	6
57. Blackboard/Canvas	0.0% (0)	83.3% (5)	0.0% (0)	16.7% (1)	0.0%	2.67	6
58. Career Services Office	0.0% (0)	66.7% ( <b>4</b> ))	33.3% (2) 0.0% (0)	0.0% (0)	0.0% (0) 33363%9 ( <b>2</b> ))	16.7% 33.3% (2) 14 Tm [(1)18( <b>3</b> .00	0.0% (0) 4)18())]TJ_/T 6
59. Cultural programming and activities	0.0% (0)	16.7% (1)	0.0% (0)	0.0% (0)	83.3% (5)	3.00	6
60. Degree audit (MAP report)	50.0% (3)	33.3% (2)	0.0% (0)	0.0% (0)	16.7% (1)	3.60	6
61. Financial Aid Office customer service	0.0% (0)						
					answere	d question	6
					skippe	d question	1


16.7%

68. International student support services	0.0% (0)	16.7% (1)	0.0% (0)	0.0% (0)	83.3% (5)	3.00	6
69. Internet and wireless access for study and research needs	16.7% (1)	83.3% (5)	0.0% (0)	0.0% (0)	0.0% <b>(0)</b>	3.17	6
70. Intramural Sports and Recreation	16.7% (1)	33.3% (2)	0.0% (0)	0.0% (0)	50.0%	3.33	6
71. LGBT programs	0.0% (0)	16.7% (1)	0.0% (0)	0.0% (0)	83.3% (5)	3.00	6
72. Lowry Center/Developmental courses and tutoring	0.0% (0)	16.7% (1)	0.0% (0)	0.0% (0)	83.3% (5)	3.00	6
							(5



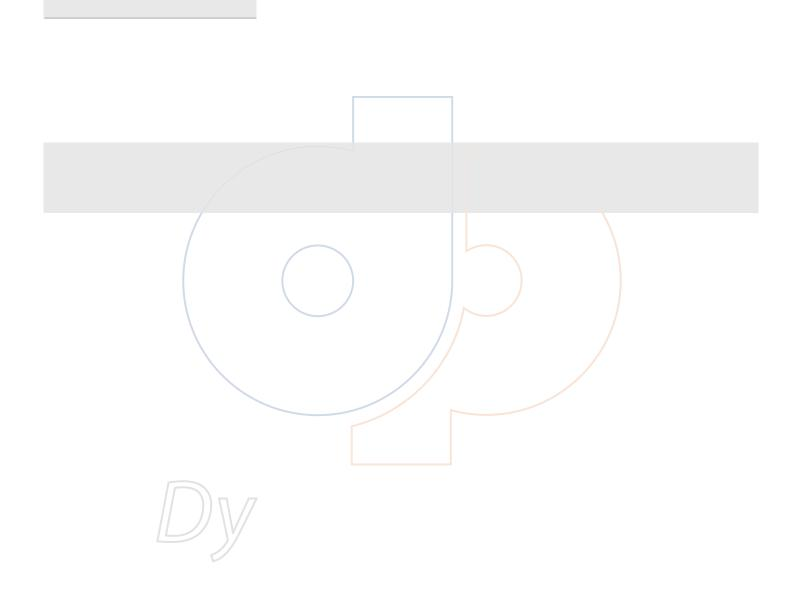
35. 90. To what extent did you participate in Residential College activities?						
	Response Percent	Response Count				
Did not participate	50.0%	3				
Frequently	33.3%	2				
Occasionally	0.0%	0				
Seldom	16.7%	1				
	answered question	6				
	skipped question	1				






## 38. Questions 93-102 The University has formulated ten desired "Characteristics of the Murray State University Graduate." Please indicate how effective your MSU experience was in enhancing your abilities in each area.


	Very effective	Effective	Ineffective	Very ineffective	Rating Average	Rating Count
93. Engage in mature, independent and creative thought and express that thought effectively in oral and written communication;	33.3% (2)	50.0% (3)	16.7% (1)	0.0% (0)	3.17	6
94. Understand and apply the critical and scientific methodologies that academic disciplines employ to discover knowledge and ascertain its validity;	33.3% (2)	66.7% (4)	0.0% (0)	0.0% (0)	3.33	6
95. Apply sound standards of information gathering, analysis and evaluation to reach logical decisions;	33.3% (2)	66.7% (4)	0.0% (0)	0.0% (0)	3.33	6
96. Understand the roles and applications of science and technology in the solution of the problems of a changing world;	33.3% (2)	66.7% (4)	0.0% (0)	0.0% (0)	3.33	6
97. Demonstrate a critical understanding of the world's historical, literary, philosophical and artistic traditions;	16.7% (1)	66.7% (4)	16.7% (1)	0.0% (0)	3.00	6
98. Understand the dynamics of cultural diversity, of competing economic and political systems, and of complex moral and ethical issues;	16.7% (1)	83.3% (5)	0.0% (0)	0.0% (0)	3.17	6
99. Understand the nature of and engage in ethical behavior and responsible citizenship;	16.7% (1)	83.3% (5)	0.0% (0)	0.0% (0)	3.17	6
			answered question			
				skippe	ed question	1













45. 17. Please identify the program/major in which you are earning a degree. If you have a double major, check both of your majors. (Note: Liberal Arts and Integrated Studies Students, check Liberal Arts or Integrated Studies. Do not check your field of study as a major.)

Career & Technical Education (associate's)	0.0%	0
Career & Technical Education (bachelor's)	0.0%	0
Criminal Justice	0.0%	0
Elementary School Education	0.0%	0
Health & Physical Education	0.0%	0
Interdisciplinary Early Childhood Education	0.0%	0
Learning & Behavior Disorders	0.0%	0
Middle School Education	0.0%	0
Recreation & Leisure Services	0.0%	0
Social Work	0.0%	0
Youth & Nonprofit Leadership	0.0%	0
Art	0.0%	0
Creative Writing (BFA)	0.0%	0
English	0.0%	0
English Education (TESOL)	0.0%	0
Philosophy	0.0%	0
International Affairs	0.0%	0
Political Science	0.0%	0
Public Administration	0.0%	0
	answered question	0
	skipped question	7

45. 17. Please identify the program/major in which you are earning a degree. If you have a double major, check both of your majors. (Note: Liberal Arts and Integrated Studies Students, check Liberal Arts or Integrated Studies. Do not check your field of study as a major.)

Sociology		0.0%	0
History		0.0%	0
Liberal Arts		0.0%	0
French		0.0%	0
German		0.0%	0
Japanese		0.0%	0
Spanish		0.0%	0
Music		0.0%	0
Music Business		0.0%	0
Psychology		0.0%	0
Theatre		0.0%	0
Biology		0.0%	0
Wildlife & Conservation Biology		0.0%	0
Chemistry		0.0%	0
Applied Physics		0.0%	0
Engineering Physics		0.0%	0
Physics		0.0%	0
Geosciences		0.0%	0
Civil Engineering Technology (associate's)		0.0%	0
Civil Engineering Technology (bachelor's)		0.0%	0
	answ	ered question	0
	ski	pped question	7

45. 17. Please identify the program/major in which you are earning a degree. If you have a double major, check both of your majors. (Note: Liberal Arts and Integrated Studies Students, check Liberal Arts or Integrated Studies. Do not check your field of study as a major.)

Electromechanical Engineering Technology	0.0%	0
Engineering Graphics & Design	0.0%	0
Interior Design	0.0%	0
Manufacturing Technology	0.0%	0
Occupational Safety and Health	0.0%	0
Industrial Technology (associate's)	0.0%	0
Mathematics	0.0%	0
Telecommunications Systems Mgmt	0.0%	0
Agricultural Science & Technology (associate's)	0.0%	0
Agricultural Science (bachelor's)	0.0%	0
Animal Technology/Animal-Equine	0.0%	0
Animal Technology/Vet Tech, Pre-Vet	0.0%	0
Athletic Training	0.0%	0
Communication Disorders	0.0%	0
Exercise Science	0.0%	0
Nursing	0.0%	0
Nursing/RN to BSN	0.0%	0
Nutrition, Dietetics, & Food Mgmt	0.0%	0
	answered question	0
	skipped question	7

45. 17. Please identify the program/major in which you are earning a degree. If you have a double major, check both of your majors. (Note: Liberal Arts and Integrated Studies Students, check Liberal Arts or Integrated Studies. Do not check your field of study as a major.)