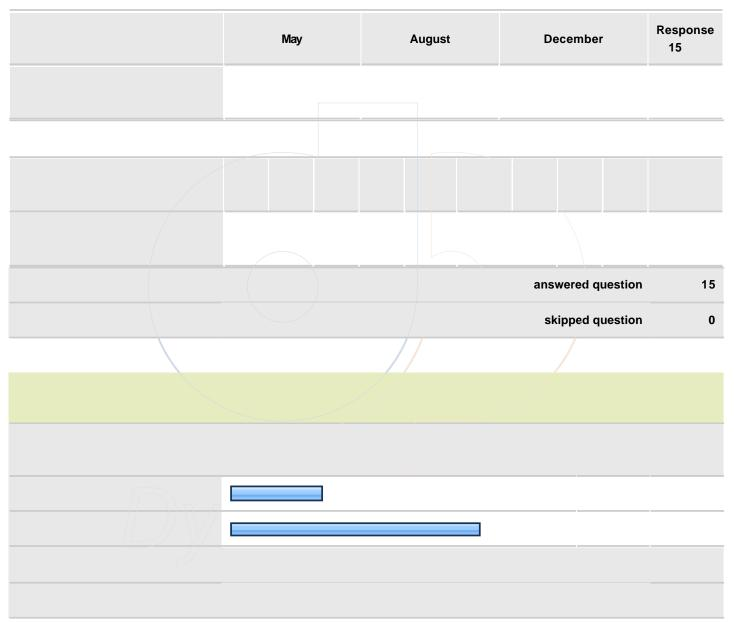
MSU Senior Survey

1. 1. Graduation Date

Month



3. 3. Ethnic Background		
	Response Percent	Response Count
White	85.7%	12
Black/African-American	7.1%	1
Asian	0.0%	0
Hispanic/Latino	0.0%	0
American Indian/Alaskan Native	0.0%	0
Native Hawaiian/Other Pacific Islander	0.0%	0
Two or more races	7.1%	1
	answered question	14
	skipped question	1

4. 4. Are you a U.S. citizer	n?			
			Response Percent	Response Count
Yes			93.3%	14
No			6.7%	1
		answere	d question	15
		skippe	d question	0


5. 5. What is your residency classification at MSU? Response Response Percent Count In-state 86.7% 13 Out-of-state 13.3% 2 International 0.0% 0 answered question 15 skipped question 0

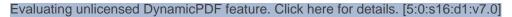
5. 5. What is your residency classification at MSU?	
answered question	15
skipped question	0

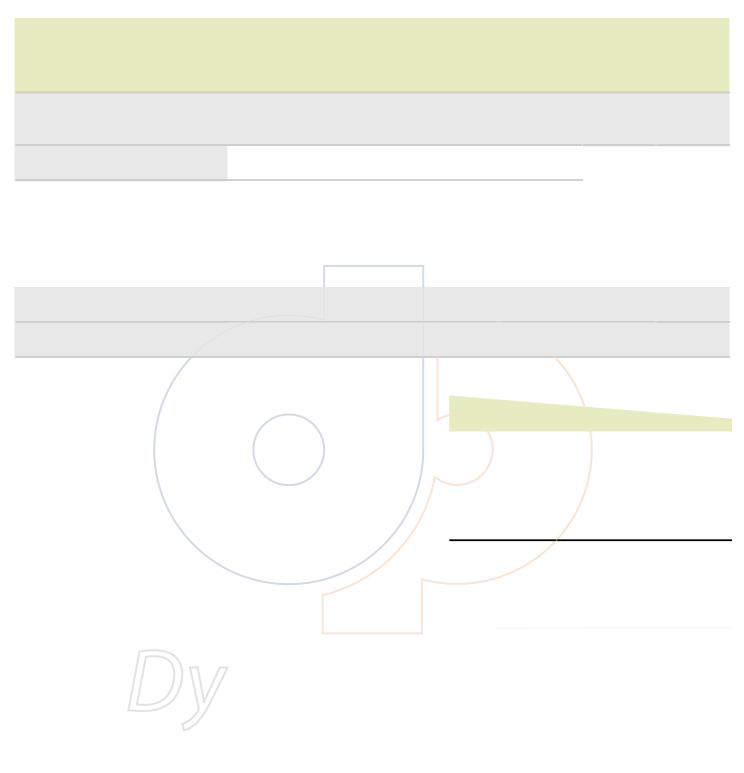
6. 6. Age			
		Response Percent	Response Count
24 or younger		66.7%	10
25-34		20.0%	3
35-44		6.7%	1
45 or older		6.7%	1
	answe	red question	15
	skipp	ed question	0

7. 7. Has either of your parents received a bachelor's degree?


Response Percent	Response Count
Yes 26.7%	4
No 73.3%	11
answered question	15
skipped question	0







Evaluating unlicensed I	DynamicPDF feature	. Click here for details	. [5:0:s16:d1:v7.0]




13. 13. In which Residential College are you a member?	
answered question	15
skipped question	0

14. 14. Have you ever received any type of Financial Aid while at MSU? (scholarships, grants, work-study, etc.)


		Response Percent	Response Count
Yes		86.7%	1:
No		13.3%	
	an	swered question	1
		skipped question	(

15. 15. How many years will it take you to complete your degree from the point of your initial enrollment in college (including any time at a previous institution)?


	Response Percent	Response Count
Two	0.0%	0
Three	6.7%	1
Four	33.3%	5
Five	26.7%	4
Six	6.7%	1
More than six	26.7%	4
	answered question	15
	skipped question	0



		Response Percent	Response Count
Accounting		0.0%	0
Advertising		0.0%	0
Agricultural Science & Technology (associate's)		0.0%	0
Agricultural Science (bachelor's)		0.0%	0
Animal Technology/Animal-Equine		0.0%	0
Animal Technology/Vet Tech, Pre-Vet		0.0%	0
Applied Physics		0.0%	0
Art		0.0%	0
Athletic Training		0.0%	0
Biology		0.0%	0
Business Administration (associate's)		0.0%	0
Business Administration (bachelor's)		6.7%	1
Career & Technical Education (associate's)		0.0%	0
Career & Technical Education (bachelor's)		0.0%	0
Chemistry		0.0%	0
Civil Engineering Technology (associate's)		0.0%	0
	ans	wered question	15
	si	kipped question	0



Dy	





	skipped question	0
	answered question	15
Wildlife & Conservation Biology	0.0%	0
Theatre	0.0%	0
Television Production	0.0%	0

18. 20. What is the highest degree you eventually hope to receive?

			Response Percent	Response Count
Associate			0.0%	C
Baccalaureate			73.3%	11
Graduate			20.0%	3
Professional			6.7%	1
		answer	ed question	15
		skipp	ed question	0








24. 26. Did you take any online courses while at Murray State?

Response Count	Response Percent			
13	86.7%		Yes	
2	13.3%		No	
15	ered question	answe		
0	ped question	skipp		

25. 27. Did it take you an extra semester or more to complete degree requirements at Murray State?

		Response Percent	Response Count
Yes		60.0%	9
No		40.0%	6
	answer	ed question	15
	skipp	ed question	0




26. 28. Why did it take you an extra semester or more?	
answered question	9
skipped question	6

27. 29. Did you have trouble getting any course(s) you needed while at Murray State?

		Response Percent	Respon Count
Yes		33.3%	
No		66.7%	
		answered question	
		skipped question	
8. 30. Why did you have	trouble getting the cour	rse?	
or oor may are you have	liouble getting the ood		
		Response Percent	Respon Count
The course was not offered the semester I needed it.		80.0%	
The course was not offered at hours convenient to my work schedule.		0.0%	
The course was not offered at hours suitable for my school schedule.		20.0%	
All course sections were closed.		0.0%	
was unaware of the prerequisites for the course.			

answered question	5
skipped question	10



31. 33. Which statement best describes your experience with academic advising in your major/area?

	Response Percent	Response Count
Cannot judge; I did not make use of the opportunity.	0.0%	0
I was satisfied with information my adviser provided.	80.0%	12
Advice was inaccurate, incomplete, or misleading.	13.3%	2
My adviser was not available.	6.7%	1
	answered question	15
	skipped question	C
Dy		


31. 33. Which statement best describes your experience with academic advising in your major/area?


answered question



satisfied.

32. Questions 34-48 For each of these items, indicate the extent to which you were satisfied.





68. International student support services	6.7% (1)	20.0% (3)	0.0% (0)	0.0% (0)	73.3% (11)	3.25	
69. Internet and wireless access for study and research needs	21.4% (3)	42.9% (6)	14.3% (2)	0.0% (0)	21.4% (3)	3.09	
70. Intramural Sports and Recreation	14.3% (2)	35.7% (5)	0.0% (0)	0.0% (0)	50.0% (7)	3.29	
71. LGBT programs	0.0% (0)	7.1% (1)	0.0% (0)	0.0% (0)	92.9% (13)	3.00	
72. Lowry Center/Developmental courses and tutoring	0.0% (0)						

34. Questions 56-89For each of these services, activities or programs that you used, please indicate the extent to which you were satisfied that they met your needs. For those that you did not use, mark the "Did Not Use" option.

82. Student Disability Services (SDS)	0.0% (0)	7.1% (1)	7.1% (1)	0.0% (0)	85.7% (12)	2.50	14
83. Transcript requests	0.0% (0)	57.1% (8)	14.3% (2)	0.0% (0)	28.6% (4)	2.80	14
84. Student Support Services (SSS)	0.0% (0)	14.3% (2)	14.3% (2)	0.0% (0)	71.4% (10)	2.50	14
85. Transfer Center	7.1% (1)	28.6% (4)	7.1% (1)	0.0% (0)	57.1% (8)	3.00	14
86. University Counseling Services	0.0% (0)	7.1% (1)	7.1% (1)	7.1% (1)	78.6% (11)	2.00	14
87. Veteran Services	0.0% (0)	14.3% (2)	0.0% (0)	0.0% (0)	85.7% (12)	3.00	14
88. Wellness Center	21.4% (3)	42.9% (6)	0.0% (0)	0.0% (0)	35.7% (5)	3.33	14
89. Women's Center	0.0% (0)	7.1% (1)	0.0% (0)	0.0% (0)	92.9% (13)	3.00	14
					answered	question	15
					skipped	question	0

35. 90. To what extent did you participate in Residential College activities?

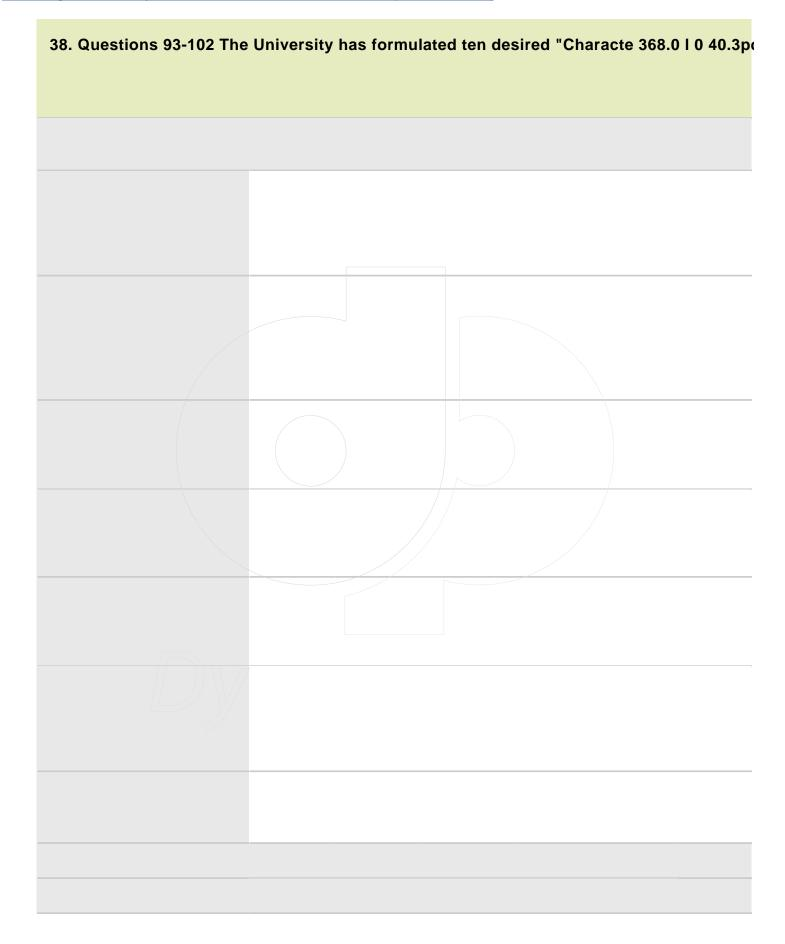
35. 90. To what extent did you participate in Residential College activities?

answered question	14

36. 91. Which phrase best describes your opinion of Residential Colleges? Response Response Percent Count Not familiar with Residential 28.6% 4 Colleges Very positive 21.4% 3 Positive 28.6% 4 Negative 14.3% 2 Very negative 7.1% 1 answered question 14 skipped question 1

37. 92. When you graduate how many times will you have studied abroad during your university career?

	Response Percent	Response Count
None	92.9%	13
One	7.1%	1
Two	0.0%	0
Three or more	0.0%	0
	answered question	14
	skipped question	1



38. Questions 93-102 The University has formulated ten desired "Characteristics of the Murray State University Graduate." Please indicate how effective your MSU experience was in enhancing your abilities in each area.

100. Understand the importance of the behaviors necessary to maintain a healthy lifestyle;	0.0% (0)	75.0% (9)	25.0% (3)	0.0% (0)	2.75	12
101. Demonstrate mastery of a chosen field of study;	8.3% (1)	66.7% (8)	25.0% (3)	0.0% (0)	2.83	12
102. Value intellectual pursuit and continuous learning in a changing world.	8.3% (1)	75.0% (9)	16.7% (2)	0.0% (0)	2.92	12
				answered	d question	12
				skipped	d question	3
Dy						

Evalu	ating unlicensed DynamicPDF feature. Click here for details. [5:0:s16:d1:v7.0]
	L yy

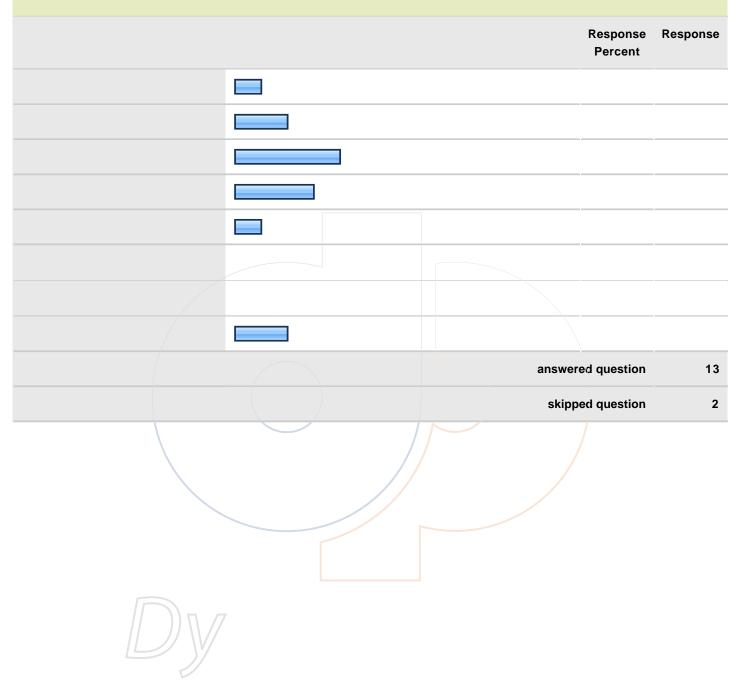
39. 103. What do you expect to do after you graduate?	
answered question	13
skipped question	2


40. 104. If you are already employed, how closely related is your job to your field of study?

Respons Count	Response Percent			
	15.4%			Extremely close
	15.4%			Somewhat close
	0.0%			Somewhat different
	7.7%			Extremely different
	7.7%			I cannot determine
	53.8%			Does not apply
1	red question	answe	/	
	ed question	skipp		


Computer Science & Information Systems DynamicPDF for .NET v7.0.1.35 (Build 22435)

41. 105. If you intend to work full-time, what do you expect your salary to be?






44. Feedback:	
	Response Count
	2
answered question	2
skipped question	13



	answered	Response Percent	Response Count
Accounting			
\square			
	answere	ed question	0
	skippo	ed question	15

Career & Technical Education (associate's)			0.0%	C
Career & Technical Education (bachelor's)			0.0%	C
Criminal Justice			0.0%	C
Elementary School Education			0.0%	(
Health & Physical Education			0.0%	(
Interdisciplinary Early Childhood Education			0.0%	(
Learning & Behavior Disorders		\ \	0.0%	(
Middle School Education)	0.0%	
		/		
$\square n/2$				

Sociology			0.0%	0
History			0.0%	0
Liberal Arts			0.0%	0
French		 	0.0%	0
German			0.0%	0
Japanese			0.0%	0
Spanish			0.0%	0
Music			0.0%	0
Music Business			0.0%	0
Psychology		/	0.0%	0
Theatre		 	0.0%	0
Biology	/		0.0%	0
Wildlife & Conservation Biology			0.0%	0
		answere	d question	0
		skippe	d question	15



Integrated Studies (BIS) 0.0%	0
General Studies (associate's) 0.0%	0
answered question	0
skipped question	15