
## **MSU Senior Survey**

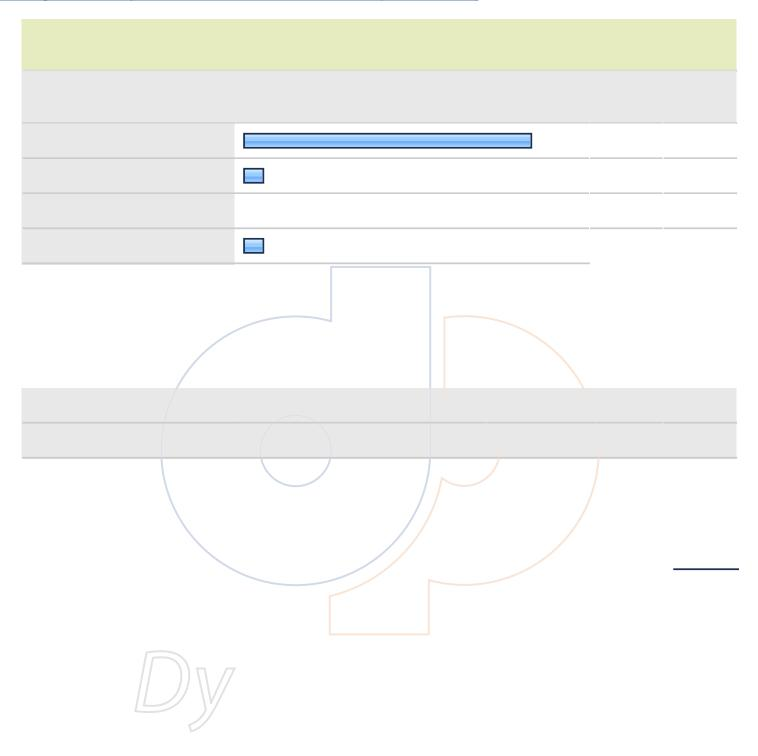
### 1. 1. Graduation Date

### Month

		May			August		De	ecembe	r	Response Count
Please select the month and year that you plan to graduate:	6	8.4% (1	3)		0.0% (0)		3	1.6% (6)		19
Year										
	2012	2013	2014	2015	2016	2017	2018	2019	2020	Response Count
Please select the month and year that you plan to graduate:	0.0% (0)	0.0% (0)	0.0% (0)	0.0% (0)	31.6% (6)	68.4% (13)	0.0% (0)	0.0% (@ <b>C</b>	0.0%	> 19
							ans	wered q	uestion	19
							sł	kipped q	uestion	0
					/					

## 2. 2. Gender






5. 5. What is your residen	cy classification at MSU?	
	Response Percent	Response Count
In-state	57.9%	11
Out-of-state	36.8%	7
International	5.3%	1
	answered question	19
	skipped question	0
Dy		

5. 5. What is your residency classification at MSU?	
answered question	19
skipped question	0


6. 6. Age			
		Response Percent	Response Count
24 or younger		89.5%	17
25-34		10.5%	2
35-44		0.0%	0
45 or older		0.0%	0
	answe	red question	19
	skipp	ped question	0
		/	

## 7. 7. Has either of your parents received a bachelor's degree?

Response Percent	Response Count	
Yes 55.6%	10	Ye
No 44.4%	8	N
answered question	18	
skipped question	1	

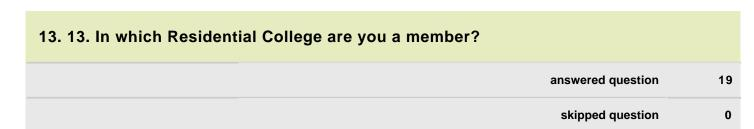



Biological Sciences DynamicPDF for .NET v7.0.1.35 (Build 22435)



### 13. 13. In which Residential College are you a member?

		Response Percent	Response Count
Do not know		5.3%	1
Clark College		10.5%	2
Elizabeth College		26.3%	5
Franklin-Springer Colleges		10.5%	2
Hart College		21.1%	4
Hester College		0.0%	C
Regents College		10.5%	2
Richmond College		0.0%	(
White College		15.8%	3
	an	swered question	19
	s	kipped question	C







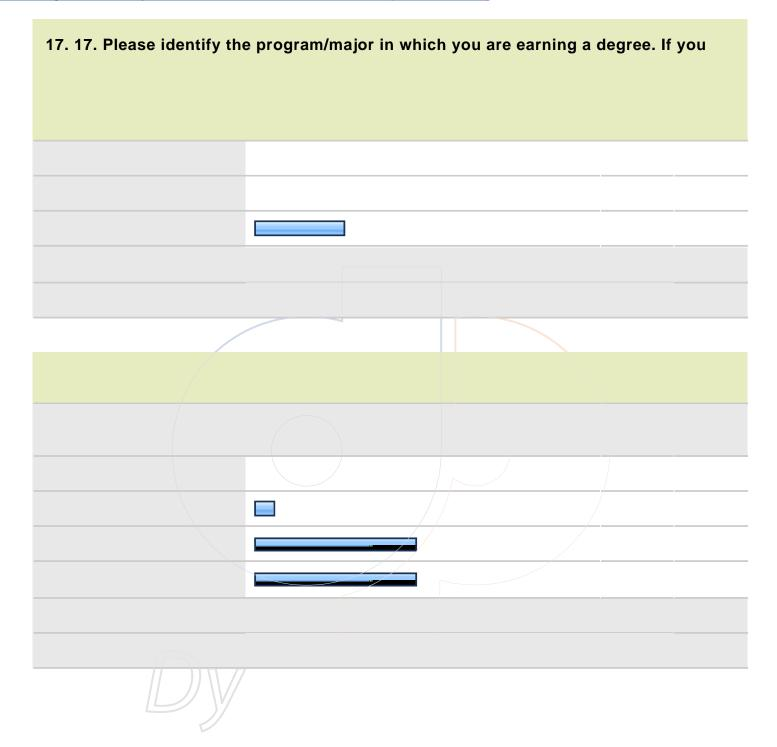
	Response Percent	Response Count
Accounting	0.0%	0
Advertising	0.0%	0
Agricultural Science & Technology (associate's)	0.0%	0
Agricultural Science (bachelor's)	0.0%	0
Animal Technology/Animal-Equine	0.0%	0
Animal Technology/Vet Tech, Pre-Vet	0.0%	0
Applied Physics	0.0%	0
Art	0.0%	0
Athletic Training	0.0%	0
Biology	73.7%	14
Business Administration (associate's)	0.0%	0
Business Administration (bachelor's)	0.0%	0
Career & Technical Education (associate's)	0.0%	0
Career & Technical Education (bachelor's)	0.0%	0
Chemistry	5.3%	1
Civil Engineering Technology (associate's)	0.0%	0
	answered question	19
	skipped question	0

**Biological Sciences** 

Civil Engineering Technology (bachelor's)		0.0%	0
Communication Disorders		0.0%	0
Community Health		0.0%	0
Computer Information Systems		0.0%	0
Computer Science		0.0%	0
Creative Writing (BFA)		0.0%	0
Criminal Justice		0.0%	0
Economics		0.0%	0
Electromechanical Engineering Technology		0.0%	0
Elementary School Education		0.0%	0
Engineering Graphics & Design		0.0%	0
Engineering Physics		0.0%	0
English		0.0%	0
English Education (TESOL)		0.0%	0
Exercise Science		0.0%	0
Finance		0.0%	0
French		0.0%	0
General Studies (associate's)		0.0%	0
Geosciences		0.0%	0
German		0.0%	0
	answere	ed question	19
	skippe	ed question	0

Graphic Communications Media		0.0%	0
Health & Physical Education		0.0%	0
Health Information Administration		0.0%	0
History		0.0%	0
Industrial Technology (associate's)		0.0%	0
Integrated Studies (BIS)		5.3%	1
Interdisciplinary Early Childhood Education		0.0%	0
Interior Design		0.0%	0
International Business		0.0%	0
International Studies		0.0%	0
Japanese		0.0%	0
Journalism		0.0%	0
Learning & Behavior Disorders		0.0%	0
Liberal Arts		0.0%	0
Logistics & Supply Chain Management		0.0%	0
Management		0.0%	0
Manufacturing Technology		0.0%	0
Marketing		0.0%	0
Mathematics		0.0%	0
	answere	d question	19
	skippe	d question	0

Middle School Education		0.0%	0
Music		0.0%	0
Music Business		0.0%	0
Nonprofit Leadership Studies		0.0%	0
Nursing		0.0%	0
Nursing/RN to BSN		0.0%	0
Nutrition, Dietetics, & Food Mgmt		0.0%	0
Occupational Safety and Health		0.0%	0
Organizational Communication		0.0%	0
Philosophy		0.0%	0
Physics		0.0%	0
Political Science		0.0%	0
Psychology		0.0%	0
Public Administration		0.0%	0
Public Relations		0.0%	0
Recreation & Leisure Services		0.0%	0
Social Work		0.0%	0
Sociology		0.0%	0
Spanish		0.0%	0
Telecommunications Systems Mgmt		0.0%	0
	answe	red question	19
	skip	ped question	0



	Response Percent	Respon: Count
Did not change major/area	57.9%	
id not initially declare major/area	10.5%	
Changed major/area	31.6%	
	answered question	
	skipped question	

19. 21. Which best describes your situation?	
answered question	19
skipped question	0

# 20. 22. While school was in session during the past year, how many hours per week, on average, did you work for pay?


		Response Percent	Response Count
Did not work		5.3%	1
Worked 1-10 hrs		31.6%	6
Worked 11-20 hrs		42.1%	8
Worked 21-30 hrs		10.5%	2
Worked 31-40 hrs		10.5%	2
Worked over 40 hrs		0.0%	0
	answere	d question	19
	skippe	d question	0

## 22. 24. What time would you have preferred?

	Response Percent	Response Count
Late afternoon	0.0%	0
Evening	0.0%	0
Weekend	20.0%	1
During the day	80.0%	4
Online	0.0%	0
	answered question	5
	skipped question	14

## 23. 25. Which best describes the location where you completed the majority of your courses?

		Response Percent	Response Count
Murray		100.0%	19
Paducah		0.0%	0
Ft. Campbell		0.0%	0
Madisonville		0.0%	0
Hopkinsville		0.0%	0
Henderson		0.0%	0
Online		0.0%	0
Other (please specify)		0.0%	0
	answer	ed question	19
	skipp	ed question	0



## 26. 28. Why did it take you an extra semester or more? Response Response Percent Count Work obligation limited my 28.6% enrollment. Family obligations limited my 28.6% enrollment. Tuition and other costs of 14.3% attendance limited my enrollment. A decision to change majors 14.3% added to my requirements. A required course or courses 42.9% were not offered. Credits were lost transferring to 14.3% Murray State. Other (please specify) 28.6% answered question

#### skipped question 12

2

2

1


1

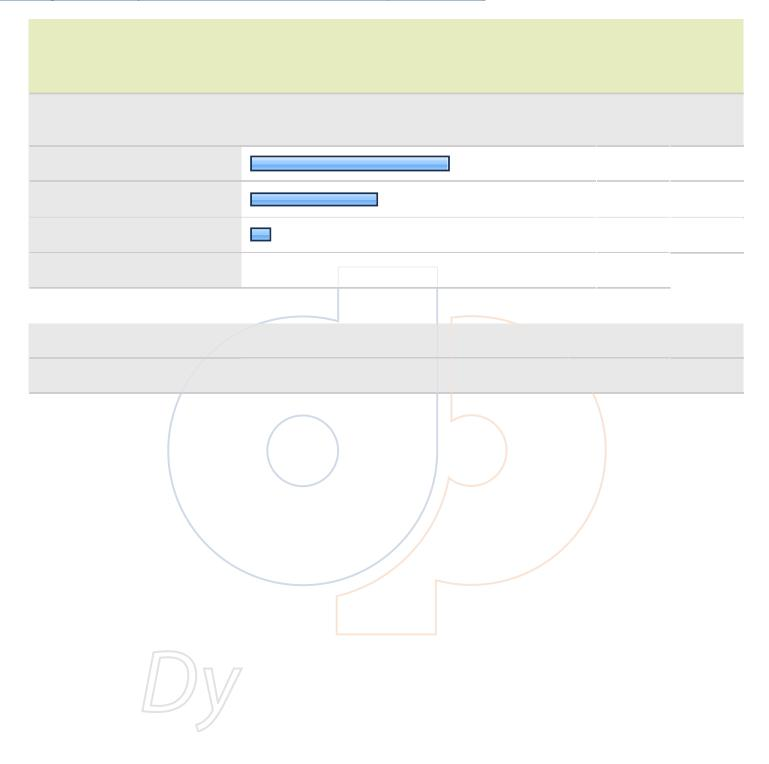
3

1

2

7






# 31. 33. Which statement best describes your experience with academic advising in your major/area?

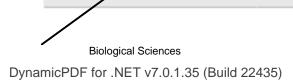
		Response Percent	Response Count
Cannot judge; I did not make use of the opportunity.		0.0%	0
I was satisfied with information my adviser provided.		73.7%	14
Advice was inaccurate, incomplete, or misleading.		26.3%	5
My adviser was not available.		0.0%	0
	answ	vered question	19
	ski	pped question	0
Dy			

# 31. 33. Which statement best describes your experience with academic advising in your major/area?

answered question







32. Questions 34-48 For each of these items, indicate the extent to which you were satisfied.


				skipped	I question	0
					I question	19
48. Computer, individual and group work spaces available within University Libraries (Waterfield, Pogue and Overby)	26.3% (5)	57.9% (11)	15.8% (3)	0.0% (0)	3.11	19
47. Access to on-hand or electronic library resources	42.1% (8)	47.4% (9)	5.3% (1)	5.3% (1)	3.26	19
46 Effectiveness of library personnel in meeting your information needs	21.1% (4)	68.4% (13)	10.5% (2)	0.0% (0)	3.11	19

33. Questions 49-55 University Studies is designed to offer you a broad base of skills and knowledge and to prepare you for upper division study. Please indicate how effective University Studies at Murray State was in helping you achieve these goals.

	Very effective	Effective	Ineffective	Very ineffective	Rating Average	Rating Count
49. Writing skills	33.3% (6)	61.1% (11)	5.6% (1)	0.0% (0)	3.28	18
50. Speaking skills	27.8% (5)	72.2% (13)	0.0% (0)	0.0% (0)	3.28	18
51. Critical thinking skills	33.3% (6)	50.0% (9)	16.7% (3)	0.0% (0)	3.17	18
52. Technology skills/computer skills	16.7% (3)	55.6% (10)	22.2% (4)	5.6% (1)	2.83	18
53. General knowledge in the liberal arts and sciences	27.8% (5)	55.6% (10)	16.7% (3)	0.0% (0)	3.11	18

54.3 Tc 94.075 5an 55 0 Td (22.ed question)Tj ET Q Q q q q 0.98 5an 55 0 Td (22.ed q9.2hral arts and s38dc 0 Td (55.6


18	answered question	
1	skipped question	



68. International student support services	0.0% (0)	11.1% (2)	0.0% (0)	0.0% (0)	88.9% (16)	3.00	1
69. Internet and wireless access for study and research needs	11.1% (2)	61.1% (11)	5.6% (1)	11.1% (2)	11.1% (2)	2.81	1
70. Intramural Sports and Recreation	16.7% (3)	61.1% (11)	5.6% (1)	0.0% (0)	16.7% (3)	3.13	1
71. LGBT programs	0.0% (0)	22.2% (4)	0.0% (0)	0.0% (0)	77.8% (14)	3.00	1
72. Lowry Center/Developmental courses and tutoring	11.1% (2)	22.2% (4)	0.0% (0)	0.0% (0)	66.7% (12)	3.33	1
73. Library	33.3% (6)	50.0% (9)	11.1% (2)	0.0% (0)	5.6% (1)	3.24	1
74. MSU web site	22.2% (4)	72.2% (13)	0.0% (0)	0.0% (0)	5.6% (1)	3.24	
75. NCAA Sports	11.1% (2)	27.8% (5)	0.0% (0)	5.6% (1)	55.6% (10)	3.00	
76. Online courses that are not Blackboard or Canvas	5.6% (1)	11.1% (2)	5.6% (1)	5.6% (1)	72.2% (13)	2.60	
77. Public Safety/Security Services	16.7% (3)	61.1% (11)	0.0% (0)	0.0% (0)	22.2% (4)	3.21	
78. Registration through myGate	5.6% (1)	77.8% (14)	16.7% (3)	0.0% (0)	0.0% (0)	2.89	

34. Questions 56-89For each of these services, activities or programs that you used, please indicate the extent to which you were satisfied that they met your needs. For those that you did not use, mark the "Did Not Use" option.

82. Student Disability Services (SDS)	5.6% (1)	22.2% (4)	0.0% (0)	0.0% (0)	72.2% (13)	3.20	18
83. Transcript requests	11.1% (2)	66.7% (12)	16.7% (3)	0.0% (0)	5.6% (1)	2.94	18
84. Student Support Services (SSS)	5.6% (1)	11.1% (2)	0.0% (0)	0.0% (0)	83.3% (15)	3.33	18
85. Transfer Center	0.0% (0)	38.9% (7)	5.6% (1)	0.0% (0)	55.6% (10)	2.88	18
86. University Counseling Services	5.6% (1)	11.1% (2)	0.0% (0)	0.0% (0)	83.3% (15)	3.33	18
87. Veteran Services	0.0% (0)	5.6% (1)	0.0% (0)	5.6% (1)	88.9% (16)	2.00	18
88. Wellness Center	27.8% (5)	66.7% (12)	5.6% (1)	0.0% (0)	0.0% (0)	3.22	18
89. Women's Center	5.6% (1)	5.6% (1)	0.0% (0)	0.0% (0)	88.9% (16)	3.50	18
					answered	question	18
					skipped	question	1



### 35. 90. To what extent did you participate in Residential College activities?

answered question	17


### 36. 91. Which phrase best describes your opinion of Residential Colleges? Response Response Percent Count Not familiar with Residential 23.5% 4 Colleges Very positive 11.8% 2 Positive 58.8% 10 Negative 0.0% 0 Very negative 5.9% 1 answered question 17 skipped question 2

## 37. 92. When you graduate how many times will you have studied abroad during your university career?

	Response Percent	Response Count
None	76.5%	13
One	23.5%	4
Two	0.0%	0
Three or more	0.0%	0
	answered question	17
	skipped question	2

38. Questions 93-102 The University has formulated ten desired "Characteristics of the Murray State University Graduate." Please indicate how effective your MSU experience was in enhancing your abilities in each area.

	Very effective	Effective	Ineffective	Very ineffective	Rating Average	Rating Count
93. Engage in mature, independent and creative thought and express that thought effectively in oral and written communication;	13.3% (2)	73.3% (11)	13.3% (2)	0.0% (0)	3.00	15
94. Understand and apply the critical and scientific methodologies that academic disciplines employ to discover knowledge and ascertain its validity;	26.7% (4)	66.7% (10)	0.0% (0)	6.7% (1)	3.13	15
95. Apply sound standards of information gathering, analysis and evaluation to reach logical decisions;	26.7% (4)	66.7% (10)	6.7% (1)	0.0% (0)	3.20	15
96. Understand the roles and applications of science and technology in the solution of the problems of a changing world;	26.7% (4)	66.7% (10)	6.7% (1)	0.0% (0)	3.20	15
97. Demonstrate a critical understanding of the world's historical, literary, philosophical and artistic traditions;	13.3% (2)	60.0% (9)	20.0% (3)	6.7% (1)	2.80	15
98. Understand the dynamics of cultural diversity, of competing economic and political systems, and of complex moral and ethical issues;	20.0% (3)	53.3% (8)	13.3% (2)	13.3% (2)	2.80	15
99. Understand the nature of and engage in ethical behavior and responsible citizenship;	13.3% (2)	66.7% (10)	13.3% (2)	6.7% (1)	2.87	15
				answere	ed question	15
				skippe	ed question	4



### 39. 103. What do you expect to do after you graduate?

		Response Percent	Response Count
I am unsure of my immediate plans.		6.7%	
I will look for a job.		26.7%	2
I will continue working in the position I now have.		13.3%	2
I will work at a position I recently accepted.		0.0%	(
I will do additional undergraduate work.		0.0%	(
I will go to graduate school.		6.7%	
I will go to law school.		0.0%	(
I will go to medical school.		13.3%	2
l will go to other professional school.		33.3%	Į
I will not work or attend school.		0.0%	(
	answe	ered question	1:
	skip	ped question	

39. 103. What do you expect to do after you graduate?	
answered question	15
skipped question	4

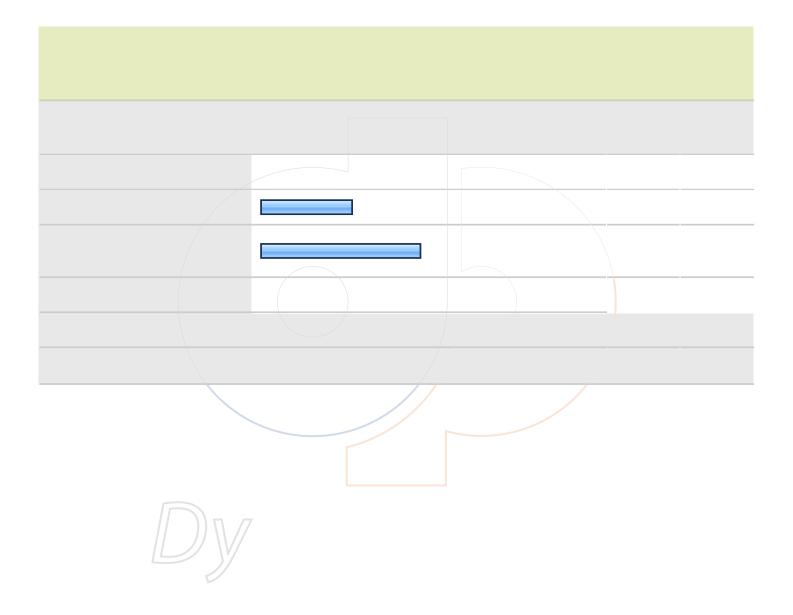
# 40. 104. If you are already employed, how closely related is your job to your field of study?

			Response Percent	Response Count
Extremely close			20.0%	3
Somewhat close			13.3%	2
Somewhat different			0.0%	0
Extremely different			20.0%	3
I cannot determine			0.0%	0
Does not apply			46.7%	7
		answere	ed question	15
		skipp	ed question	4


**Biological Sciences** DynamicPDF for .NET v7.0.1.35 (Build 22435)

## 41. 105. If you intend to work full-time, what do you expect your salary to be?

		Response Percent	Response Count
Above \$75,000			
	answere	ed question	15
	skippe	ed question	4
$\square \square \square$			





44. Feedback:	
	Response Count
	0
answered question	0
skipped question	19



		Response Percent	Response Count
Accounting		0.0%	0
Advertising		0.0%	0
Business Administration (associate's)		0.0%	0
Business Administration (bachelor's)		0.0%	0
Business GIS (certificate)		0.0%	0
Computer Information Systems		0.0%	0
Computer Science		0.0%	0
Economics		0.0%	0
Finance		0.0%	0
Graphic Communications Media		0.0%	0
International Business		0.0%	0
Journalism		0.0%	0
Management		0.0%	0
Marketing		0.0%	0
Organizational Communication		0.0%	0
Public Relations		0.0%	0
Television Production		0.0%	0
Telecommunications Systems Mgmt		0.0%	0
	ans	wered question	0
	sk	ipped question	19

Career & Technical Education (associate's)			0.0%	C
Career & Technical Education (bachelor's)			0.0%	C
Criminal Justice			0.0%	C
Elementary School Education			0.0%	C
Health & Physical Education			0.0%	(
Interdisciplinary Early Childhood Education			0.0%	(
Learning & Behavior Disorders			0.0%	(
Middle School Education			0.0%	
		/		
$(\Box) \alpha Z$				
L y				





Integrated Studies (BIS)	0.0%	0
General Studies (associate's)	0.0%	0
answe	ered question	0
skip	oped question	19